

AFFIRMATIVE ACTION PLAN FOR FISCAL YEAR 2023

KWAME RAOUL
ATTORNEY GENERAL
STATE OF ILLINOIS

OFFICE OF THE ILLINOIS ATTORNEY GENERAL

FY 2023 AFFIRMATIVE ACTION PLAN

SECTION ONE

EEO/AA CERTIFICATION

ATTORNEY GENERAL'S POLICY STATEMENT

AGENCY PROFILE

Identification of Designated EEO/AA Individuals
Organizational Chart of the Agency's EEO Network
Methods of Dissemination of Affirmative Action Policy and Plan

SECTION TWO

INTERNAL WORK FORCE ANALYSIS

Workforce Analysis Workforce Transactions Summary

AVAILABILITY ANALYSIS

Availability Percent Worksheet Utilization Analysis Underutilization Summary by Region

SECTION THREE

PROGRAM GOALS

NUMERICAL GOALS

SECTION FOUR

EMPLOYMENT DISCRIMINATION COMPLAINT PROCESS

EMPLOYMENT DISCRIMINATION COMPLAINT FORM

SECTION FIVE

DISABILITY PROGRAM

Labor Force Analysis for People with Disabilities Numerical Goals Reasonable Accommodation Policy Accommodation Policy/Procedures Accommodation Request Forms

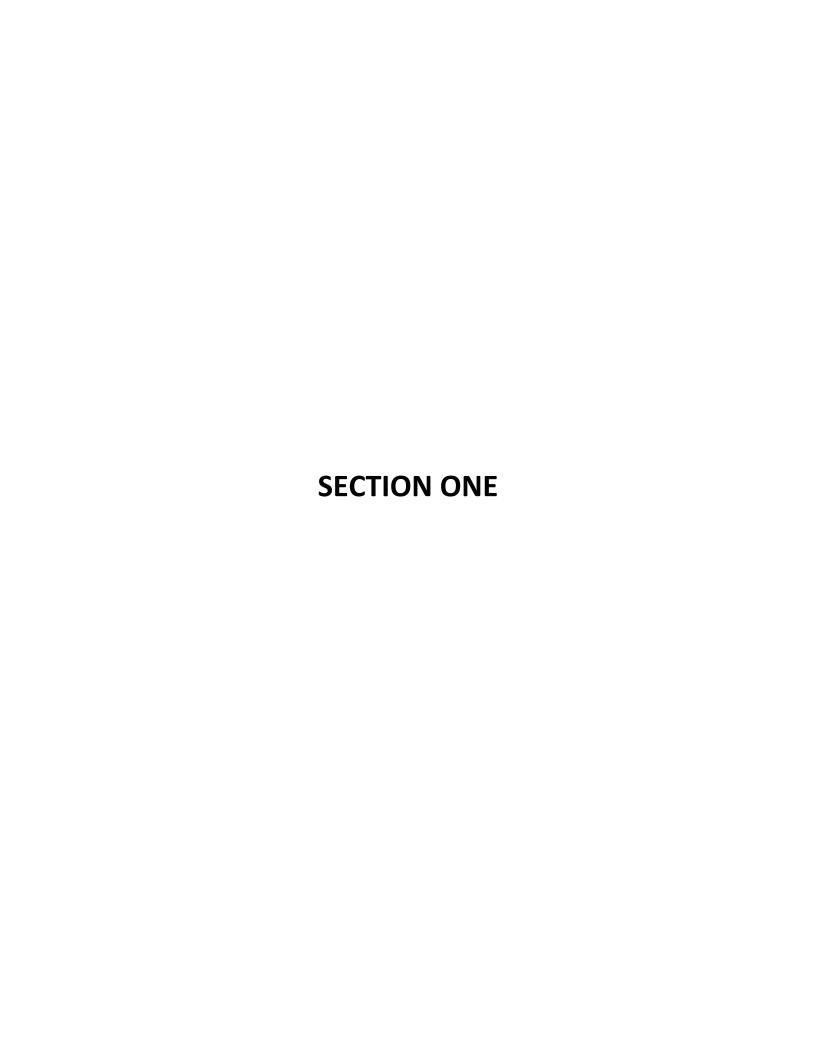
SECTION SIX

APPLICABLE EEO LAWS

SECTION SEVEN

REPORT FORMS

Hiring Monitor Promotion Monitor Exit Interview Form





OFFICE OF THE ATTORNEY GENERAL STATE OF ILLINOIS

KWAME RAOUL ATTORNEY GENERAL

AGENCY: Office of the Attorney General

EQUAL EMPLOYMENT OPPORTUNITY / AFFIRMATIVE ACTION PROGRAM CERTIFICATION

MAIN ADDRESS: 100 West Randolph Street, Chicago, Illinois 60601
TELEPHONE NUMBER: (312) 814-3000
TTY / NEXTALK: 1-800-964-3013
WEBSITE: http://www.illinoisattorneygeneral.gov
CHIEF EXECUTIVE OFFICER: Kwame Raoul
EEO/AA OFFICERS: Thor Inouye and Pamela Blackorby
ADA COORDINATOR: Pamela Blackorby
This is to certify that the attached document represents the Equal Employment Opportunity / Affirmative Action Program of this agency.
£ 121 9/1/22
Chief Executive Officer Date
9/1/22
EEO/AA Officer Date

POLICY STATEMENT

The Constitutions and laws of the United States and the State of Illinois embody a clear commitment to equal opportunity for all. As the chief legal officer of the state, it is my responsibility to adhere both to the letter and spirit of the law and to use my office to promote and foster equal opportunity.

Consistent with the letter and spirit of our laws, my Office will not tolerate bias, prejudice, or harassment. Moreover, my Office will not engage in discrimination on the basis of race, color, religion, sex, sexual orientation (including gender-related identity), national origin, ancestry, age, marital status, citizenship status, arrest record, mental or physical disability, genetic information, military status, unfavorable discharge from military service, order of protection status, credit history or credit report, pregnancy, childbirth or related medical conditions. The Office will reasonably accommodate pregnant employees as required by the law (PA 98-1050; Illinois Human Rights Act 775 ILCS 5/1et.seq). As part of our work in the Attorney General's Office, we also strive to enforce the civil rights laws in the State of Illinois and to provide the best possible example for other state agencies.

It is the goal of our Office to increase the participation in our workforce of minorities, women, and people with disabilities. The Office has and continues to develop programs to inform the public of equal employment opportunities, to recruit and encourage job applications from a diverse pool of candidates, and to hire and promote qualified candidates to address any underutilization in our workforce of minorities, women, and people with disabilities. Additionally, this Office is committed to providing reasonable accommodations to those individuals having physical or mental disabilities.

Thor Inouye and Pamela Blackorby are the designated EEO/AA Officers for the Office. The implementation and maintenance of equal employment opportunity practices will be the primary responsibility of Mr. Inouye and Ms. Blackorby. However, all members of our staff throughout the state are directed to actively assist in the implementation, maintenance, and improvement of programs designed to provide equal employment opportunities and increase the diversity of our workforce. Any employee who believes he or she has been discriminated against is encouraged to file a complaint and is assured that such action will not result in recrimination, retaliation, or other adverse employment consequences.

Kwame Raoul ATTORNEY GENERAL

AGENCY PROFILE

The Attorney General is the chief legal officer of the State of Illinois, representing all state officials and agencies and enforcing the laws on behalf of the people of Illinois. In this role, the staff of the Attorney General's Office provides legal representation to state employees, officials and agencies in all cases in state and federal trial courts and administrative tribunals. Additionally, as part of this work, the Attorney General's Office represents state agencies, employees and officials in the state and federal courts of appeal. The Office also collects substantial revenues for the state by enforcing relevant tax laws.

The Attorney General's Office takes legal action to protect the people of Illinois by enforcing the environmental, antitrust, civil rights and disability rights laws. The Office also protects the consumers of Illinois by enforcing the consumer protection laws, representing Illinois consumers in public utility matters, and assisting consumers with health insurance-related concerns. Moreover, the Office monitors the activities of Illinois charitable organizations and acts to ensure the proper use of charitable donations to these organizations. Through the Public Access Counselor, the Office works to help members of the public obtain access to government documents and meetings and to assist public bodies in understanding and complying with the Freedom of Information Act and Open Meetings Act.

Through the Criminal Enforcement Division, the Attorney General coordinates crime-fighting activities with state, county and local authorities. In particular, the Attorney General's Office assists state's attorneys in the prosecution of criminals in all regions of the state and operates a statewide grand jury with jurisdiction over multi-county crimes relating to drugs, gangs and guns. The Office also represents the state in criminal appeals. Further, the Office provides assistance to victims of violent crime and works closely with organizations throughout the state that offer needed services to crime victims and their families.

The Office has approximately 779 employees with full-service offices in Chicago, Springfield and Carbondale. Satellite offices in Chicago and regional offices in Rockford, Quincy, Champaign and Belleville provide support for the operations of the main offices and provide critical locations for citizen intake and community outreach services.

The Office of the Attorney General is committed to protecting and advancing the interests of the people of Illinois through leadership, advocacy and legal representation. Our affirmative action goals are to gradually achieve parity in all job categories currently reflecting underutilization, and to increase diversity among our workforce in all offices in Illinois.

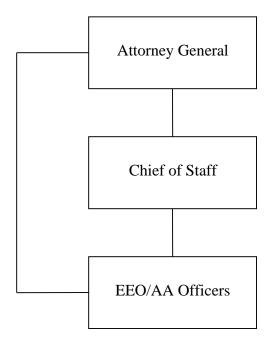
IDENTIFICATION OF THE DESIGNATED EEO INDIVIDUALS

The Attorney General has designated Thor Inouye and Pamela Blackorby as the primary EEO/AA Officers for the Office of the Attorney General. Mr. Inouye and Ms. Blackorby are responsible to the Attorney General for discharging all EEO functions. Mr. Inouye is located at 100 West Randolph Street, Chicago, Illinois 60601, his e-mail address is thor.inouye@ilag.gov and his phone number is (773) 590-7949. Ms. Blackorby is located at 500 South Second Street, Springfield, Illinois 62701, her email address is pamela.blackorby@ilag.gov and her telephone number is (217) 782-3337. Specific duties of the EEO Officers include, but are not limited to, those delineated in Section 2520.780 of the Department of Human Rights Rules and Regulations. The responsibilities of the EEO Officer are as follows:

- 1. Advise the Attorney General of the equal employment opportunity programs, procedures, regulations, reports and the affirmative action plan adopted by the Office of the Attorney General.
- 2. Develop the annual Affirmative Action Plan and submit the Plan and Quarterly Reports within the prescribed time frames.
- 3. Monitor the implementation of the EEO program and provide reports to the Attorney General, with recommendations for improvements or corrections.
- 4. Assist in identifying and solving EEO problems.
- 5. Evaluate recruitment procedures, employment policies, tests and requirements, and report to the Attorney General any such policies, practices and requirements which have an adverse impact on minorities, women and people with disabilities.
- 6. Provide guidance to any applicant or employee who believes they have been discriminated against because of race, color, religion, sex, sexual orientation (including gender related identity), national origin, ancestry, age, marital status, citizenship status, arrest record, mental or physical disability, genetic information, military status, unfavorable discharge from military service, order of protection status, genetic information, credit history or credit report, pregnancy, childbirth or related medical conditions.
- 7. Provide assistance to management and supervisory personnel in carrying out their responsibilities under this Plan.
- 8. Review layoffs in the workplace to ensure against unequal impact on minorities, women or people with disabilities.

- 9. Serve as a liaison between the Office of the Attorney General and EEO enforcement authorities. Serve as a liaison between the Office of the Attorney General and civil rights, women's and disability rights organizations, and the community.
- 10. Maintain files for Discrimination Complaint Reports and dispositions.
- 11. Maintain a separate and current data form on each employee for any transaction which has an impact on the Affirmative Action Plan.
- 12. Coordinate the investigation of internal and external complaints of discrimination.

Organizational Chart of the Agency EEO Network



METHODS OF DISSEMINATION OF AFFIRMATIVE ACTION POLICY AND PLAN

Internal Dissemination

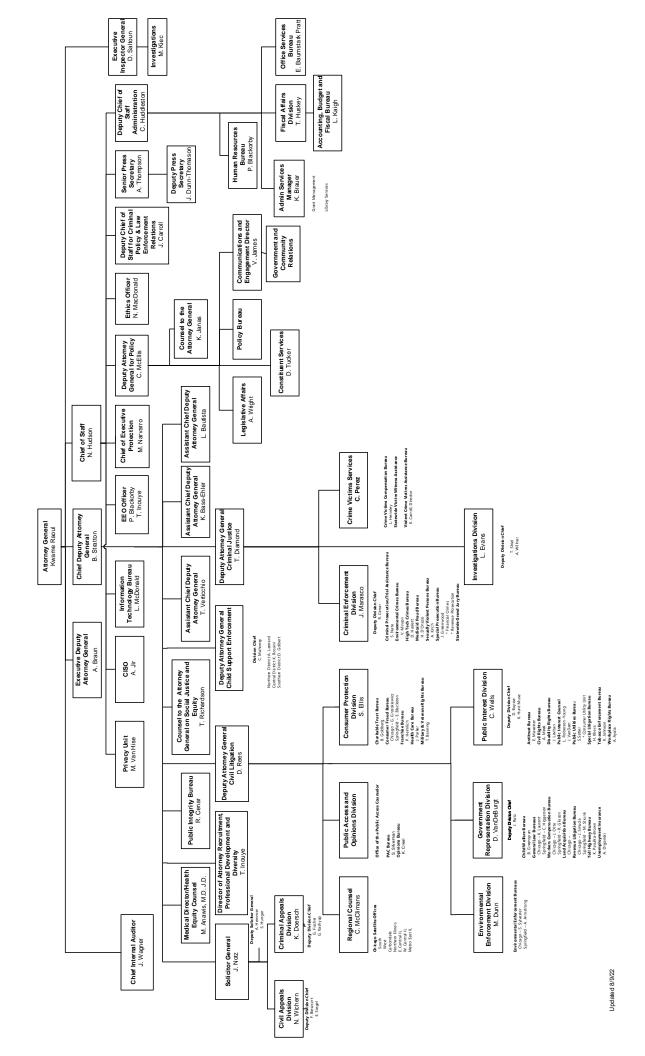
The EEO Officers shall distribute a copy of the Attorney General's Affirmative Action Plan to all executive staff, division chiefs in Chicago and Springfield and to all regional office directors. Executive staff, division chiefs, and regional directors are responsible for making a copy of the Plan available for review by all employees of the Attorney General's Office.

The Human Resources Bureau shall include copies of the Attorney General's policy statement and the complaint procedures in the orientation packets provided to new employees. Office policies and forms are available on the Agency intranet.

Accommodations shall be made for employees with disabilities who require assistance in obtaining information regarding Equal Employment Opportunity and the Affirmative Action Plan.

External Dissemination

The Attorney General's policy statement regarding affirmative action will be distributed to various colleges, universities, law schools, advisory committees, and any other recruitment sources applicable to the Office. Additionally, the Annual Plan will be provided to the Illinois State Library. Copies of the policy statement will be included in all packets disseminated to schools and individual students. Further, a policy statement on affirmative action will be distributed as public service announcements to the media, appropriate state agencies and non-profit organizations.





Agency:	Office of the Attorney General	Reporting Period: 7/1/21 to 6/30/22
---------	--------------------------------	-------------------------------------

EEO Category: OFFICIALS / ADMINISTRATORS

					MA	LES							FEM	ALES							PERCE	NTAGES				
Transaction	Grand Total	Total	W	B/AA	H/L	А	AI AN	NH OPI	PWD	Total	W	B/AA	H/L	A	AI AN	NH OPI	PWD	М	F	W	B/AA	H/L	А	AI AN	NH OPI	PWD
New Hires	5	3	2	1						2	2							60.00%	40.00%	80.00%	20.00%	0.00%	0.00%	0.00%	0.00%	0.00%
Promotions	30	10	4	3	3					20	15	2	2	1				33.33%	66.67%	63.33%	16.67%	16.67%	3.33%	0.00%	0.00%	0.00%
Intra-Agency Transfers	0	0								0								0.00%	0.00%	0.00%	0.00%	0.00%	0.00%	0.00%	0.00%	0.00%
Suspensions	0	0								0								0.00%	0.00%	0.00%	0.00%	0.00%	0.00%	0.00%	0.00%	0.00%
Separations	27	13	9	4						14	13	1						48.15%	51.85%	81.48%	18.52%	0.00%	0.00%	0.00%	0.00%	0.00%
Discharges	0	0								0								0.00%	0.00%	0.00%	0.00%	0.00%	0.00%	0.00%	0.00%	0.00%
Lay Off	0	0								0								0.00%	0.00%	0.00%	0.00%	0.00%	0.00%	0.00%	0.00%	0.00%
Demotions	0	0								0								0.00%	0.00%	0.00%	0.00%	0.00%	0.00%	0.00%	0.00%	0.00%
Reductions	0	0								0								0.00%	0.00%	0.00%	0.00%	0.00%	0.00%	0.00%	0.00%	0.00%
Reinstatements	0	0								0								0.00%	0.00%	0.00%	0.00%	0.00%	0.00%	0.00%	0.00%	0.00%
Reemployment	0	0								0								0.00%	0.00%	0.00%	0.00%	0.00%	0.00%	0.00%	0.00%	0.00%
Upward Reallocations	25	10	10							15	13		1	1				40.00%	60.00%	92.00%	0.00%	4.00%	4.00%	0.00%	0.00%	0.00%
Downward Reallocations	0	0								0								0.00%	0.00%	0.00%	0.00%	0.00%	0.00%	0.00%	0.00%	0.00%

W=White B/AA=Black or African American H/L=Hispanic or Latino A=Asian Al/AN=American Indian or Alaskan Native NHOPI=Native Hawaiian or Other Pacific Islander PWD=People with Disabilities

Agen	cy: Office of the Attorney General	Reporting Period: 7/1/21 to 6/30/22
------	------------------------------------	-------------------------------------

EEO Category: PROFESSIONALS

					MAI	LES							FEM	ALES							PERCEN	NTAGES				
Transaction	Grand Total	Total	W	B/AA	H/L	A	AI AN	NH OPI	PWD	Total	W	B/AA	H/L	A	AI AN	NH OPI	PWD	М	F	W	B/AA	H/L	А	AI AN	NH OPI	PWD
New Hires	75	37	29	2	4	2				38	25	6	1	5	1			49.33%	50.67%	72.00%	10.67%	6.67%	9.33%	1.33%	0.00%	0.00%
Promotions	9	1	1							8	4	2	1	1				11.11%	88.89%	55.56%	22.22%	11.11%	11.11%	0.00%	0.00%	0.00%
Intra-Agency Transfers	1	1				1				0								100.00%	0.00%	0.00%	0.00%	0.00%	100.00%	0.00%	0.00%	0.00%
Suspensions	0	0								0								0.00%	0.00%	0.00%	0.00%	0.00%	0.00%	0.00%	0.00%	0.00%
Separations	70	31	25	2	1	3				39	24	6	4	4	1			44.29%	55.71%	70.00%	11.43%	7.14%	10.00%	1.43%	0.00%	0.00%
Discharges	0	0								0								0.00%	0.00%	0.00%	0.00%	0.00%	0.00%	0.00%	0.00%	0.00%
Lay Off	0	0								0								0.00%	0.00%	0.00%	0.00%	0.00%	0.00%	0.00%	0.00%	0.00%
Demotions	0	0								0								0.00%	0.00%	0.00%	0.00%	0.00%	0.00%	0.00%	0.00%	0.00%
Reductions	0	0								0								0.00%	0.00%	0.00%	0.00%	0.00%	0.00%	0.00%	0.00%	0.00%
Reinstatements	0	0								0								0.00%	0.00%	0.00%	0.00%	0.00%	0.00%	0.00%	0.00%	0.00%
Reemployment	0	0								0								0.00%	0.00%	0.00%	0.00%	0.00%	0.00%	0.00%	0.00%	0.00%
Upward Reallocations	48	23	19		3	1				25	21	3	1					47.92%	52.08%	83.33%	6.25%	8.33%	2.08%	0.00%	0.00%	0.00%
Downward Reallocations	0	0								0								0.00%	0.00%	0.00%	0.00%	0.00%	0.00%	0.00%	0.00%	0.00%

W=White B/AA=Black or African American H/L=Hispanic or Latino A=Asian Al/AN=American Indian or Alaskan Native NHOPI=Native Hawaiian or Other Pacific Islander PWD=People with Disabilities

Agen	cv: Office of the Attorney	General	Reporting Period: 7/1/21 to 6/30/22

EEO Category: TECHNICIANS

					MAI	LES							FEM	ALES							PERCE	NTAGES				
Transaction	Grand Total	Total	W	B/AA	H/L	A	AI AN	NH OPI	PWD	Total	W	B/AA	H/L	A	AI AN	NH OPI	PWD	M	F	W	B/AA	H/L	А	AI AN	NH OPI	PWD
New Hires	6	5	1		3	1				1				1				83.33%	16.67%	16.67%	0.00%	50.00%	33.33%	0.00%	0.00%	0.00%
Promotions	0	0								0								0.00%	0.00%	0.00%	0.00%	0.00%	0.00%	0.00%	0.00%	0.00%
Intra-Agency Transfers	1	1	1							0								100.00%	0.00%	100.00%	0.00%	0.00%	0.00%	0.00%	0.00%	0.00%
Suspensions	0	0								0								0.00%	0.00%	0.00%	0.00%	0.00%	0.00%	0.00%	0.00%	0.00%
Separations	1	0								1			1					0.00%	100.00%	0.00%	0.00%	100.00%	0.00%	0.00%	0.00%	0.00%
Discharges	0	0								0								0.00%	0.00%	0.00%	0.00%	0.00%	0.00%	0.00%	0.00%	0.00%
Lay Off	0	0								0								0.00%	0.00%	0.00%	0.00%	0.00%	0.00%	0.00%	0.00%	0.00%
Demotions	0	0								0								0.00%	0.00%	0.00%	0.00%	0.00%	0.00%	0.00%	0.00%	0.00%
Reductions	0	0								0								0.00%	0.00%	0.00%	0.00%	0.00%	0.00%	0.00%	0.00%	0.00%
Reinstatements	0	0								0								0.00%	0.00%	0.00%	0.00%	0.00%	0.00%	0.00%	0.00%	0.00%
Reemployment	0	0								0								0.00%	0.00%	0.00%	0.00%	0.00%	0.00%	0.00%	0.00%	0.00%
Upward Reallocations	0	0								0								0.00%	0.00%	0.00%	0.00%	0.00%	0.00%	0.00%	0.00%	0.00%
Downward Reallocations	0	0								0								0.00%	0.00%	0.00%	0.00%	0.00%	0.00%	0.00%	0.00%	0.00%

W=White B/AA=Black or African American H/L=Hispanic or Latino A=Asian Al/AN=American Indian or Alaskan Native NHOPI=Native Hawaiian or Other Pacific Islander PWD=People with Disabilities

Agency: Office of the Attorney General Reporting Period: 7/1/21 to	o 6/30/22
--	-----------

EEO Category: PROTECTIVE SERVICE

	MALES												FEMA	ALES							PERCE	NTAGES				
	Grand						Al	NH							Al	NH								Al	NH	
Transaction	Total	Total	W	B/AA	H/L	Α	AN	OPI	PWD	Total	W	B/AA	H/L	Α	AN	OPI	PWD	М	F	W	B/AA	H/L	Α	AN	OPI	PWD
New Hires	9	9	7	2						0								100.00%	0.00%	77.78%	22.22%	0.00%	0.00%	0.00%	0.00%	0.00%
Promotions	0	0								0								0.00%	0.00%	0.00%	0.00%	0.00%	0.00%	0.00%	0.00%	0.00%
Intra-Agency Transfers	0	0								0								0.00%	0.00%	0.00%	0.00%	0.00%	0.00%	0.00%	0.00%	0.00%
Suspensions	0	0								0								0.00%	0.00%	0.00%	0.00%	0.00%	0.00%	0.00%	0.00%	0.00%
Separations	1	1	1							0								100.00%	0.00%	100.00%	0.00%	0.00%	0.00%	0.00%	0.00%	0.00%
Discharges	0	0								0								0.00%	0.00%	0.00%	0.00%	0.00%	0.00%	0.00%	0.00%	0.00%
Lay Off	0	0								0								0.00%	0.00%	0.00%	0.00%	0.00%	0.00%	0.00%	0.00%	0.00%
Demotions	0	0								0								0.00%	0.00%	0.00%	0.00%	0.00%	0.00%	0.00%	0.00%	0.00%
Reductions	0	0								0								0.00%	0.00%	0.00%	0.00%	0.00%	0.00%	0.00%	0.00%	0.00%
Reinstatements	0	0								0								0.00%	0.00%	0.00%	0.00%	0.00%	0.00%	0.00%	0.00%	0.00%
Reemployment	0	0								0								0.00%	0.00%	0.00%	0.00%	0.00%	0.00%	0.00%	0.00%	0.00%
Upward Reallocations	0	0								0								0.00%	0.00%	0.00%	0.00%	0.00%	0.00%	0.00%	0.00%	0.00%
Downward Reallocations	0	0								0								0.00%	0.00%	0.00%	0.00%	0.00%	0.00%	0.00%	0.00%	0.00%

Agency: Office of the Attorney General Reporting Period: 7/1/21 to 6/30/23
--

EEO Category: PARAPROFESSIONALS

	MALES												FEMA	ALES							PERCE	NTAGES				
	Grand						Al	NH							Al	NH								Al	NH	
Transaction	Total	Total	W	B/AA	H/L	Α	AN	OPI	PWD	Total	W	B/AA	H/L	Α	AN	OPI	PWD	М	F	W	B/AA	H/L	Α	AN	OPI	PWD
New Hires	21	8	4	2	2					13	7	3	1	2				38.10%	61.90%	52.38%	23.81%	14.29%	9.52%	0.00%	0.00%	0.00%
Promotions	7	0								7	3	2	2					0.00%	100.00%	42.86%	28.57%	28.57%	0.00%	0.00%	0.00%	0.00%
Intra-Agency Transfers	4	0								4	3	1						0.00%	100.00%	75.00%	25.00%	0.00%	0.00%	0.00%	0.00%	0.00%
Suspensions	0	0								0								0.00%	0.00%	0.00%	0.00%	0.00%	0.00%	0.00%	0.00%	0.00%
Separations	6	2	1	1						4	3	1						33.33%	66.67%	66.67%	33.33%	0.00%	0.00%	0.00%	0.00%	0.00%
Discharges	0	0								0								0.00%	0.00%	0.00%	0.00%	0.00%	0.00%	0.00%	0.00%	0.00%
Lay Off	0	0								0								0.00%	0.00%	0.00%	0.00%	0.00%	0.00%	0.00%	0.00%	0.00%
Demotions	0	0								0								0.00%	0.00%	0.00%	0.00%	0.00%	0.00%	0.00%	0.00%	0.00%
Reductions	0	0								0								0.00%	0.00%	0.00%	0.00%	0.00%	0.00%	0.00%	0.00%	0.00%
Reinstatements	0	0								0								0.00%	0.00%	0.00%	0.00%	0.00%	0.00%	0.00%	0.00%	0.00%
Reemployment	0	0				_				0								0.00%	0.00%	0.00%	0.00%	0.00%	0.00%	0.00%	0.00%	0.00%
Upward Reallocations	2	0								2	2							0.00%	100.00%	100.00%	0.00%	0.00%	0.00%	0.00%	0.00%	0.00%
Downward Reallocations	0	0								0								0.00%	0.00%	0.00%	0.00%	0.00%	0.00%	0.00%	0.00%	0.00%

reporting i chou. I/ 1/21 to 0/30/22	Agend	ey: Office of the Attorney General	Reporting Period: 7/1/21 to 6/30/22
--------------------------------------	-------	------------------------------------	-------------------------------------

EEO Category: ADMINISTRATIVE SUPPORT

					MAI	LES							FEM	ALES							PERCE	NTAGES				
Transaction	Grand Total	Total	w	B/AA	H/L	Α	AI AN	NH OPI	PWD	Total	W	B/AA	H/L	Α	AI AN	NH OPI	PWD	М	F	W	B/AA	H/L	Α	AI AN	NH OPI	PWD
New Hires		Total	**	D// (/	11/2				T WB						7	0	1 110									
Promotions	32	1		1						31	12	10	9					3.13%	96.88%	37.50%	34.38%	28.13%	0.00%	0.00%	0.00%	0.00%
	2	0								2		1	1					0.00%	100.00%	0.00%	50.00%	50.00%	0.00%	0.00%	0.00%	0.00%
Intra-Agency Transfers	1	0								1			1					0.00%	100.00%	0.00%	0.00%	100.00%	0.00%	0.00%	0.00%	0.00%
Suspensions	0	0								0								0.00%	0.00%	0.00%	0.00%	0.00%	0.00%	0.00%	0.00%	0.00%
Separations	18	3	1		2					15	7	6	2					16.67%	83.33%	44.44%	33.33%	22.22%	0.00%	0.00%	0.00%	0.00%
Discharges	1	0								1	·		1					0.00%	100.00%	0.00%	0.00%	100.00%	0.00%	0.00%	0.00%	0.00%
Lay Off										0			'													
Demotions	0	0								0								0.00%	0.00%	0.00%	0.00%	0.00%	0.00%	0.00%	0.00%	0.00%
	0	0								0								0.00%	0.00%	0.00%	0.00%	0.00%	0.00%	0.00%	0.00%	0.00%
Reductions	0	0								0								0.00%	0.00%	0.00%	0.00%	0.00%	0.00%	0.00%	0.00%	0.00%
Reinstatements	0	0								0								0.00%	0.00%	0.00%	0.00%	0.00%	0.00%	0.00%	0.00%	0.00%
Reemployment	0	0								0								0.00%	0.00%	0.00%	0.00%	0.00%	0.00%	0.00%	0.00%	0.00%
Upward Reallocations	14	4	2	1	1					10	2	4	3	1				28.57%	71.43%	28.57%	35.71%	28.57%	7.14%	0.00%	0.00%	0.00%
Downward Reallocations	0	0			•					0			<u> </u>					0.00%	0.00%	0.00%	0.00%	0.00%	0.00%	0.00%	0.00%	0.00%

Agency: Office Attorney of General Reporting Period: 7/1/21	to 6/30/22
---	------------

EEO Category: SKILLED CRAFT

					MA	LES							FEM	ALES							PERCE	NTAGES				
Transaction	Grand Total	Total	W	B/AA	H/L	A	AI AN	NH OPI	PWD	Total	W	B/AA	H/L	A	AI AN	NH OPI	PWD	М	F	W	B/AA	H/L	Α	AI AN	NH OPI	PWD
New Hires	0	0								0								0.00%	0.00%	0.00%	0.00%	0.00%	0.00%	0.00%	0.00%	0.00%
Promotions	0	0								0								0.00%	0.00%	0.00%	0.00%	0.00%	0.00%	0.00%	0.00%	0.00%
Intra-Agency Transfers	0	0								0								0.00%	0.00%	0.00%	0.00%	0.00%	0.00%	0.00%	0.00%	0.00%
Suspensions	0	0								0								0.00%	0.00%	0.00%	0.00%	0.00%	0.00%	0.00%	0.00%	0.00%
Separations	0	0								0								0.00%	0.00%	0.00%	0.00%	0.00%	0.00%	0.00%	0.00%	0.00%
Discharges	0	0								0								0.00%	0.00%	0.00%	0.00%	0.00%	0.00%	0.00%	0.00%	0.00%
Lay Off	0	0								0								0.00%	0.00%	0.00%	0.00%	0.00%	0.00%	0.00%	0.00%	0.00%
Demotions	0	0								0								0.00%	0.00%	0.00%	0.00%	0.00%	0.00%	0.00%	0.00%	0.00%
Reductions	0	0								0								0.00%	0.00%	0.00%	0.00%	0.00%	0.00%	0.00%	0.00%	0.00%
Reinstatements	0	0								0								0.00%	0.00%	0.00%	0.00%	0.00%	0.00%	0.00%	0.00%	0.00%
Reemployment	0	0								0								0.00%	0.00%	0.00%	0.00%	0.00%	0.00%	0.00%	0.00%	0.00%
Upward Reallocations	0	0								0								0.00%	0.00%	0.00%	0.00%	0.00%	0.00%	0.00%	0.00%	0.00%
Downward Reallocations	0	0								0								0.00%	0.00%	0.00%	0.00%	0.00%	0.00%	0.00%	0.00%	0.00%

W=White B/AA=Black or African American H/L=Hispanic or Latino A=Asian Al/AN=American Indian or Alaskan Native NHOPI=Native Hawaiian or Other Pacific Islander PWD=People with Disabilities

Agency: Office	of the Attorney General	Reporting Period: 7/1/21 to 6/30/22
----------------	-------------------------	-------------------------------------

EEO Category: SERVICE / MAINTENANCE

					MAI	LES							FEMA	ALES							PERCE	NTAGES				
	0																									
Transaction	Grand Total	Total	W	B/AA	H/L	Α	AI AN	NH OPI	PWD	Total	W	B/AA	H/L	Α	AI AN	NH OPI	PWD	М	F	W	B/AA	H/L	Α	AI AN	NH OPI	PWD
	Total	Total	**	<i>D//</i> (1)	11/2	/ (011	I WB	Total	**	D// (/ \	11/2	/\	7.11	011		101		**	D// (/ C	11/2	,,	7•	0.1	T WB
New Hires	0	0								0								0.00%	0.00%	0.00%	0.00%	0.00%	0.00%	0.00%	0.00%	0.00%
Promotions	0	0								0								0.00%	0.00%	0.00%	0.00%	0.00%	0.00%	0.00%	0.00%	0.00%
Intra-Agency Transfers	0	0								0								0.00%	0.00%	0.00%	0.00%	0.00%	0.00%	0.00%	0.00%	0.00%
Suspensions	0	0								0								0.00%	0.00%	0.00%	0.00%	0.00%	0.00%	0.00%	0.00%	0.00%
Separations	0	0								0								0.00%	0.00%	0.00%	0.00%	0.00%	0.00%	0.00%	0.00%	0.00%
Discharges	0	0								0								0.00%	0.00%	0.00%	0.00%	0.00%	0.00%	0.00%	0.00%	0.00%
Lay Off	0	0								0								0.00%	0.00%	0.00%	0.00%	0.00%	0.00%	0.00%	0.00%	0.00%
Demotions	0	0								0								0.00%	0.00%	0.00%	0.00%	0.00%	0.00%	0.00%	0.00%	0.00%
Reductions	0	0								0								0.00%	0.00%	0.00%	0.00%	0.00%	0.00%	0.00%	0.00%	0.00%
Reinstatements	0	0								0								0.00%	0.00%	0.00%	0.00%	0.00%	0.00%	0.00%	0.00%	0.00%
Reemployment	0	0								0								0.00%	0.00%	0.00%	0.00%	0.00%	0.00%	0.00%	0.00%	0.00%
Upward Reallocations	0	0								0								0.00%	0.00%	0.00%	0.00%	0.00%	0.00%	0.00%	0.00%	0.00%
Downward Reallocations	0	0								0				-				0.00%	0.00%	0.00%	0.00%	0.00%	0.00%	0.00%	0.00%	0.00%

W=White B/AA=Black or African American H/L=Hispanic or Latino A=Asian Al/AN=American Indian or Alaskan Native NHOPI=Native Hawaiian or Other Pacific Islander PWD=People with Disabilities

Summary of Workforce Transactions Report by EEO Category

Agency:	Office of the Attorney General	Reporting Period: 7/1/21 to 6/30/22
---------	--------------------------------	-------------------------------------

EEO Category: GRAND TOTAL

					MAI	LES							FEM	ALES							PERCE	NTAGES				
Transaction	Grand Total	Total	w	B/AA	H/L	А	AI AN	NH OPI	PWD	Total	W	B/AA	⊢ //	А	AI AN	NH OPI	PWD	M	F	W	B/AA	H/L	Α	AI AN	NH OPI	PWD
New Hires	148	63	43	8	9	3		011	T WB	85	46	19	11	8	1		IWB	42.57%	57.43%	60.14%	18.24%	13.51%	7.43%	0.68%	011	T WB
Promotions	48	11	5	3	3					37	22	7	6	2				22.92%	77.08%	56.25%	20.83%	18.75%	4.17%	0.00,0		
Intra-Agency Transfers	7	2	1			1				5	3	1	1					28.57%	71.43%	57.14%	14.29%	14.29%	14.29%			
Suspensions																										
Separations	123	50	37	7	3	3				73	47	14	7	4	1			40.65%	59.35%	68.29%	17.07%	8.13%	5.69%	0.81%		
Discharges	1									1			1						100.00%			100.00%				
Lay Off																										
Demotions																										
Reductions																										
Reinstatements																										
Reemployment																										
Upward Reallocations	89	37	31	1	4	1				52	38	7	5	2				41.57%	58.43%	77.53%	8.99%	10.11%	3.37%			
Downward Reallocations																										

Agency: Office of the Illinois Attorney General Reporting Period: 7/1/22 to 6/30/22

Region: 1

					MALES							F	EMALE	S								PERCEN	TAGES			
EEO Category	Grand Total	Total	W	B/AA	H/L	٨	AI / AN	NH OPI	PWD	Total	W	B/AA	H/L	Α	AI / AN	NH OPI	PWD	М	F	W	B/AA	H/L	Α	Al/AN	NHOPI	PWD
	Total	Total	VV	טואא	11//		AIN	OFI	T WD	Total	I vv	טואר	11/2	<u> </u>	AIN	OFI	T WD	IVI	<u>'</u>	VV	DIAA	11//		AI/AIN	NITOFT	1 440
Officials /				_	_		_						_	_	١.			== ===/	=======		40 450/	. =/				
Administrators	134	67	55	5	3	4	0	0	0	67	48	9	6	5	-1	0	1	50.00%	50.00%	76.87%	10.45%	6.72%	6.72%	-0.75%	0.00%	0.75%
Professionals	248	121	101	5	11	4	0	0	2	127	87	19	6	12	1	2	0	48.79%	51.21%	75.81%	9.68%	6.85%	6.45%	0.40%	0.81%	0.81%
Technicians	15	14	6	2	3	3	0	0	0	1	1	0	0	0	0	0	0	93.33%	6.67%	46.67%	13.33%	20.00%	20.00%	0.00%	0.00%	0.00%
Protective Service	18	16	10	6	0	0	0	0	0	2	1	1	0	0	0	0	0	88.89%	11.11%	61.11%	38.89%	0.00%	0.00%	0.00%	0.00%	0.00%
Para- professionals	72	20	11	4	4	1	0	0	0	52	20	15	16	1	0	0	1	27.78%	72.22%	43.06%	26.39%	27.78%	2.78%	0.00%	0.00%	1.39%
Administrative Support	97	12	3	7	2	0	0	0	0	85	15	42	28	0	0	0	1	12.37%	87.63%	18.56%	50.52%	30.93%	0.00%	0.00%	0.00%	1.03%
Skilled Craft	0	0								0								0.00%	0.00%	0.00%	0.00%	0.00%	0.00%	0.00%	0.00%	0.00%
Service /					,	•																				
Maintenance	0	0								0								0.00%	0.00%	0.00%	0.00%	0.00%	0.00%	0.00%	0.00%	0.00%
TOTAL	584	250	186	29	23	12	0	0	2	334	172	86	56	18	0	2	3	42.81%	57.19%	61.30%	19.69%	13.53%	5.14%	0.00%	0.34%	0.86%

Grand Total Employees for Region 1:	Males: 250 42.81%	Females:	334 57.19%	Total Minorities:	226 38.70%		
White: 358 Black/African American: 19	115 Hispanic/Latino: 9.69%	79 13.53%	Asian: 30 5.14%	AI/AN: 0 0.00%	NHOPI: 2 0.34%	PWD:	5 0.86%

Agency: Office of the Illinois Attorney General Reporting Period: 7/1/22 to 6/30/22

Region: 7

					MALES							F	EMALE	S								PERCEN	TAGES			
EEO Category	Grand Total	Total	W	B/AA	H/L	Α	AI / AN	NH OPI	PWD	Total	W	B/AA	H/L	Α	AI / AN	NH OPI	PWD	М	F	W	B/AA	H/L	Α	Al/AN	NHOPI	PWD
Officials /				_,,,,,								_,,,,,,									_,,,,,	.,_		,		
Administrators	36	16	14	2	0	0	0	0	0	20	17	2	1	0	0	0	2	44.44%	55.56%	86.11%	11.11%	2.78%	0.00%	0.00%	0.00%	5.56%
Professionals	55	27	26	0	0	1	0	0	0	28	26	-1	0	3	0	0	1	49.09%	50.91%	94.55%	-1.82%	0.00%	7.27%	0.00%	0.00%	1.82%
Technicians	4	2	2	0	0	0	0	0	1	2	1	0	0	1	0	0	0	50.00%	50.00%	75.00%	0.00%	0.00%	25.00%	0.00%	0.00%	25.00%
Protective Service	5	4	3	1	0	0	0	0	0	1	1	0	0	0	0	0	0	80.00%	20.00%	80.00%	20.00%	0.00%	0.00%	0.00%	0.00%	0.00%
Para- professionals	33	4	4	0	0	0	0	0	0	29	27	2	0	0	0	0	1	12.12%	87.88%	93.94%	6.06%	0.00%	0.00%	0.00%	0.00%	3.03%
Administrative Support	43	4	3	1	0	0	0	0	0	39	33	4	1	1	0	0	0	9.30%	90.70%	83.72%	11.63%	2.33%	2.33%	0.00%	0.00%	0.00%
Skilled Craft	5	4	4	0	0	0	0	0	0	1	1	0	0	0	0	0	0	80.00%	20.00%	100.00%	0.00%	0.00%	0.00%	0.00%	0.00%	0.00%
Service / Maintenance	3	3	3	0	0	0	0	0	0	0	0	0	0	0	0	0	0	100.00%	0.00%	100.00%	0.00%	0.00%	0.00%	0.00%	0.00%	0.00%
TOTAL	184	64	59	4	0	1	0	0	1	120	106	7	2	5	0	0	4	34.78%	65.22%	89.67%	5.98%	1.09%	3.26%	0.00%	0.00%	2.72%

Grand Total Employees for Region 7:	Males:	64 34.78%	Females:	120 65.22%	Total Minorities:	19 10.33%		
White: 165 Black/African American: 89.67%	11 5.98%	Hispanic/Latino:	2 1.09%	Asian: 6 3.26%	AI/AN: 0 0.00%	NHOPI: 0 0.00%	PWD:	5 2.72%

Agency: Office of the Illinois Attorney General Reporting Period: 7/1/22 to 6/30/22

Region: 8

					MALES	3						F	EMALE	S								PERCEN	TAGES			
EEO Category	Grand Total	Total	W	B/AA	H/L	Δ	AI / AN	NH OPI	PWD	Total	W	B/AA	H/L	Α	AI / AN	NH OPI	PWD	М	F	W	B/AA	H/L	Α	Al/AN	NHOPI	PWD
Officials /	rotai	rotar	· · ·	D// U.C	1		7.11	0.1	<u> </u>	Total		Direct	I		7.01	<u> </u>	1 111	- "	<u> </u>	I	<i>D</i> // 0 (,,	7.07.01	1411011	
Administrators	5	1	4	0	0	0	0	0	1	4	4	0	0	0	0	0	_	20.00%	80.00%	100.00%	0.00%	0.00%	0.00%	0.00%	0.00%	20.00%
7 turrimotratoro	3	'	'	0	U	0	0	0		4	-	0	U	U	U	U	-	20.0076	00.0076	100.00 /6	0.0076	0.0076	0.00%	0.00%	0.00%	20.00%
Professionals	11	2	2	0	0	0	0	0	0	9	8	1	0	0	0	0	0	18.18%	81.82%	90.91%	9.09%	0.00%	0.00%	0.00%	0.00%	0.00%
Technicians	0	0	0	0	0	0	0	0	0	0	0	0	0	0	0	0	0	0.00%	0.00%	0.00%	0.00%	0.00%	0.00%	0.00%	0.00%	0.00%
Protective																										
Service	2	2	2	0	0	0	0	0	0	0	0	0	0	0	0	0	0	100.00%	0.00%	100.00%	0.00%	0.00%	0.00%	0.00%	0.00%	0.00%
Para-																										
professionals	3	0	0	0	0	0	0	0	0	3	3	0	0	0	0	0	0	0.00%	100.00%	100.00%	0.00%	0.00%	0.00%	0.00%	0.00%	0.00%
Administrative																										
Support	4	1	1	0	0	0	0	0	0	3	3	0	0	0	0	0	0	25.00%	75.00%	100.00%	0.00%	0.00%	0.00%	0.00%	0.00%	0.00%
01:11 10 6																										
Skilled Craft	0	0								0								0.00%	0.00%	0.00%	0.00%	0.00%	0.00%	0.00%	0.00%	0.00%
Service /																										
Maintenance	0	0								0								0.00%	0.00%	0.00%	0.00%	0.00%	0.00%	0.00%	0.00%	0.00%
TOTAL	25	6	6	0	0	0	0	0	1	19	18	1	0	0	0	0	0	24.00%	76.00%	96.00%	4.00%	0.00%	0.00%	0.00%	0.00%	4.00%

Grand Total Employees for Region 8:	Males: 6 24.00%	Females: 19 76.00%	Total Minorities:	1 4.00%	
White: 24 Black/African American: 96.00%	1 Hispanic/Latino:	0 Asian: 0.00%	0 Al/AN: 0 0.00%	NHOPI: 0 0.00%	PWD: 1 4.00%

Agency: Office of the Illinois Attorney General Reporting Period: 7/1/22 to 6/30/22

Region: 10

					MALES							F	EMALE	S								PERCEN	TAGES			
EEO Category	Grand Total	Total	W	B/AA	H/L	А	AI / AN	NH OPI	PWD	Total	W	B/AA	H/L	А	AI / AN	NH OPI	PWD	М	F	W	B/AA	H/L	Α	Al/AN	NHOPI	PWD
Officials /		. ota.			1		1	0				5,7 0 1	.,_		7.0.4	0	1				5,7.0.1			,,	1	
Administrators	4	3	3	0	0	0	0	0	0	1	1	0	0	0	0	0	n	75.00%	25.00%	100.00%	0.00%	0.00%	0.00%	0.00%	0.00%	0.00%
	7	J							-			-	0	-	-			70.0070	20.0070	100.0070	0.0070	0.0070	0.0076	0.0076	0.0076	0.0076
Professionals	10	2	2	0	0	0	0	0	0	8	6	1	0	0	1	0	0	20.00%	80.00%	80.00%	10.00%	0.00%	0.00%	10.00%	0.00%	0.00%
Technicians	0	0	0	0	0	0	0	0	0	0	0	0	0	0	0	0	0	0.00%	0.00%	0.00%	0.00%	0.00%	0.00%	0.009/	0.000/	0.009/
Duete ethics	U	U	U	U	U	U	U	U	U	U	U	U	U	U	U	U	U	0.00%	0.00%	0.00%	0.00%	0.00%	0.00%	0.00%	0.00%	0.00%
Protective Service	0	0	0	0	0	0	0	0	0	0	0	0	0	0	0	0	0	0.00%	0.00%	0.00%	0.00%	0.00%	0.00%	0.00%	0.00%	0.00%
Para- professionals	2	0	0	0	0	0	0	0	0	2	2	0	0	0	0	0	0	0.00%	100.00%	100.00%	0.00%	0.00%	0.00%	0.00%	0.00%	0.00%
Administrative Support	3	0	0	0	0	0	0	0	0	3	3	0	0	0	0	0	0	0.00%	100.00%	100.00%	0.00%	0.00%	0.00%	0.00%	0.00%	0.00%
Skilled Craft	0	0								0								0.00%	0.00%	0.00%	0.00%	0.00%	0.00%	0.00%	0.00%	0.00%
Service / Maintenance	0	0								0								0.00%	0.00%	0.00%	0.00%	0.00%	0.00%	0.00%	0.00%	0.00%
TOTAL	19	5	5	0	0	0	0	0	0	14	12	1	0	0	1	0	0	26.32%	73.68%	89.47%	5.26%	0.00%	0.00%	5.26%	0.00%	0.00%

Grand Total Employees for Region 10:	Males:	5 Fem 26.32%	nales: 14 73.68%	Total Minorities:	2 10.53%		
White: 17 Black/African American: 89.47%	1 Hispa 5.26%	anic/Latino: 0 0.00%	Asian: 0 0.00%	AI/AN: 1 5.26%	NHOPI: 0 0.00%	PWD:	0 0.00%

Summary of Workforce Analysis by Region

Agency: Office of the Illinois Attorney General Reporting Period: 7/1/22 to 6/30/22

Grand Total

					MALES							F	EMALE	S								PERCEN	TAGES			
EEO Category	Grand Total	Total	W	B/AA	H/L	Α	AI / AN	NH OPI	PWD	Total	W	B/AA	H/L	Α	AI / AN	NH OPI	PWD	М	F	W	B/AA	H/L	Α	Al/AN	NHOPI	PWD
Officials /	rotar	rotai		Direct	1			<u> </u>	1	rotai		D// U C	T		1	T	T			T	<i>D// U C</i>	1.72	,,	7 (1)7 (1 4	1411011	
Administrators	179	87	73	7	3	4			4	92	70	11	7	5	-1		3	49 60%	51.40%	79.89%	10.06%	5.59%	5.03%	-0.56%		2.23%
7 tarrimotratoro	179	01	13	- /	3	4				32	70	- 11	-	3			3	40.00 /6	31.40/6	13.03/6	10.0076	3.3970	5.03%	-0.30%		2.23%
Professionals	324	152	131	5	11	5			2	172	127	20	6	15	2	2	1	46.91%	53.09%	79.63%	7.72%	5.25%	6.17%	0.62%	0.62%	0.93%
Technicians	19	16	8	2	3	3			1	3	2			1				84.21%	15.79%	52.63%	10.53%	15.79%	21.05%			5.26%
Protective Service	25	22	15	7						3	2	1						88.00%	12.00%	68.00%						0.2070
Para- professionals	110	24	15	4	4	1				86	52	17	16	1			2	21.82%	78.18%	60.91%	19.09%	18.18%	1.82%			1.82%
Administrative Support	147	17	7	8	2					130	54	46	29	1			1	11.56%	88.44%	41.50%	36.73%	21.09%	0.68%			0.68%
Skilled Craft	5	4	4							1	1							80.00%	20.00%	100.00%						
Service / Maintenance	3	3	3															100.00%		100.00%						
TOTAL	812	325	256	33	23	13			4	487	308	95	58	23	1	2	7	40.02%	59.98%	69.46%	15.76%	9.98%	4.43%	0.12%	0.25%	1.35%

Grand Total Employees:		Males:	325 40.02%	Fe	emales:	487 59.98%		Total Min	orities:	248 30.54%			
White: 564 69.46%	Black/African American:	128 15.76%	Hispanic/Latino:	81 9.98%		Asian:	36 4.43%	AI/AN:	1 0.12%	NHOPI:	2 0.25%	PWD:	11 1.35%

AGENCY: Office of the Illinois Attorney General

Category: Officials/Administrators

Affirmative Action Group:

WOMEN

Region: 1 Facility:

FACTORS	A Grand Total #	B Aff. Action Group #	C Percentage Total %	D Value Weight %	E Weighted Factor %	Source of Statistics
1. Those having requisite skills in the region.	658,460	276,690	42.02%	80	33.62	Equal Employment Opportunity Tabulation 2014-2018 (5-year ACS)
2. Those promotable, trainable, and transferable in the region.	371	198	53.37%	20	10.67	Agency Workforce.
				100	35.43	Availability Percent.

AGENCY: Office of the Illinois Attorney General

Category: Officials/Administrators

Affirmative Action Group: **BLACK or AFRICAN**

AMERICAN Region: 1 Facility: 0

FACTORS	A Grand Total # 	B Aff. Action Group #	C Percentage Total %	D Value Weight %	E Weighted Factor %	Source of Statistics
1. Those having requisite skills in the region.	658,460	56,285	8.55%	80	6.84	Equal Employment Opportunity Tabulation 2014-2018 (5-year ACS)
2. Those promotable, trainable, and transferable in the region.	371	46	12.40%	20	2.48	Agency Workforce.
				100	7.45	Availability Percent.

AGENCY: Office of the Illinois Attorney General

Category: Officials/Administrators

Affirmative Action Group: **HISPANIC or LATINO**

FACTORS	A Grand Total #	B Aff. Action Group #	C Percentage Total %	D Value Weight %	E Weighted Factor %	Source of Statistics
1. Those having requisite skills in the region.	658,460	66,265	10.06%	80	8.05	Equal Employment Opportunity Tabulation 2014-2018 (5-year ACS)
2. Those promotable, trainable, and transferable in the region.	371	30	8.09%	20	1.62	Agency Workforce.
				100	7.73	Availability Percent.

AGENCY: Office of the Illinois Attorney General

Category: Officials/Administrators

Affirmative Action Group:

ASIAN Region: 1

Region: 1 Facility: 0

FACTORS	A Grand Total # 	B Aff. Action Group #	C Percentage Total %	D Value Weight %	E Weighted Factor %	Source of Statistics
1. Those having requisite skills in the region.	658,460	48,890	7.42%	80	5.94	Equal Employment Opportunity Tabulation 2014-2018 (5-year ACS)
2. Those promotable, trainable, and transferable in the region.	371	25	6.74%	20	1.35	Agency Workforce.
				100	5.83	Availability Percent

AGENCY: Office of the Illinois Attorney General

Category: Officials/Administrators

Affirmative Action Group: AMERICAN INDIAN or ALASKAN NATIVE

Region: 1 Facility: 0

FACTORS	A Grand Total # 	B Aff. Action Group #	C Percentage Total %	D Value Weight %	E Weighted Factor %	Source of Statistics
1. Those having requisite skills in the region.	658,460	784	0.12%	100	0.12	Equal Employment Opportunity Tabulation 2014-2018 (5-year ACS)
2. Those promotable, trainable, and transferable in the region.	371	0	0.00%	0	0.00	Agency Workforce.
				100	0.10	Availability Percent.

AGENCY: Office of the Illinois Attorney General

Category: Officials/Administrators

Affirmative Action Group:
NATIVE HAWAIIAN or OTHER
PACIFIC ISLANDER

FACTORS	A Grand Total #	B Aff. Action Group #	C Percentage Total %	D Value Weight %	E Weighted Factor %	Source of Statistics
1. Those having requisite skills in the region.	658,460	160	0.02%	80	0.02	Equal Employment Opportunity Tabulation 2014-2018 (5-year ACS)
2. Those promotable, trainable, and transferable in the region.	371	2	0.54%	20	0.11	Agency Workforce.
				100	0.10	Availability Percent.

AGENCY: Office of the Illinois Attorney General

Category: Professionals

Affirmative Action Group:

WOMEN

Region: 1

Region: 1 Facility:

FACTORS	A Grand Total #	B Aff. Action Group #	C Percentage Total %	D Value Weight %	E Weighted Factor %	Source of Statistics
1. Those having requisite skills in the region.	940,565	518,070	55.08%	90	49.57	Equal Employment Opportunity Tabulation 2014-2018 (5-year ACS)
2. Those promotable, trainable, and transferable in the region.	148	107	72.30%	10	7.23	Agency Workforce.
				100	45.44	Availability Percent.

AGENCY: Office of the Illinois Attorney General

Category: Professionals

Affirmative Action Group: **BLACK or AFRICAN**

AMERICANRegion: 1
Facility: 0

FACTORS	A Grand Total # 	B Aff. Action Group #	C Percentage Total %	D Value Weight %	E Weighted Factor %	Source of Statistics
1. Those having requisite skills in the region.	940,565	92,115	9.79%	90	8.81	Equal Employment Opportunity Tabulation 2014-2018 (5-year ACS)
2. Those promotable, trainable, and transferable in the region.	148	48	32.43%	10	3.24	Agency Workforce.
				100	9.65	Availability Percent.

AGENCY: Office of the Illinois Attorney General

Category: Professionals

Affirmative Action Group: **HISPANIC or LATINO**

FACTORS	A Grand Total #	B Aff. Action Group #	C Percentage Total %	D Value Weight %	E Weighted Factor %	Source of Statistics
1. Those having requisite skills in the region.	940,565	83,970	8.93%	90	8.03	Equal Employment Opportunity Tabulation 2014-2018 (5-year ACS)
2. Those promotable, trainable, and transferable in the region.	148	44	29.73%	10	2.97	Agency Workforce.
				100	8.81	Availability Percent.

AGENCY: Office of the Illinois Attorney General

Category: Professionals

Affirmative Action Group:

ASIAN Region: 1

Region: 1 Facility: 0

FACTORS	A Grand Total # 	B Aff. Action Group #	C Percentage Total %	D Value Weight %	E Weighted Factor %	Source of Statistics
1. Those having requisite skills in the region.	940,565	116,395	12.38%	90	11.14	Equal Employment Opportunity Tabulation 2014-2018 (5-year ACS)
2. Those promotable, trainable, and transferable in the region.	148	5	3.38%	10	0.34	Agency Workforce.
				100	9.18	Availability Percent.

AGENCY: Office of the Illinois Attorney General

Category: Professionals

Affirmative Action Group: AMERICAN INDIAN or ALASKAN NATIVE

Region: 1 Facility: 0

FACTORS	A Grand Total # 	B Aff. Action Group #	C Percentage Total %	D Value Weight %	E Weighted Factor %	Source of Statistics
1. Those having requisite skills in the region.	940,565	923	0.10%	100	0.10	Equal Employment Opportunity Tabulation 2014-2018 (5-year ACS)
2. Those promotable, trainable, and transferable in the region.	148	0	0.00%		0.00	Agency Workforce.
				100	0.08	Availability Percent.

AGENCY: Office of the Illinois Attorney General

Category: Professionals

Affirmative Action Group:
NATIVE HAWAIIAN or OTHER
PACIFIC ISLANDER

FACTORS	A Grand Total #	B Aff. Action Group #	C Percentage Total %	D Value Weight %	E Weighted Factor %	Source of Statistics
1. Those having requisite skills in the region.	940,565	244	0.03%	100	0.03	Equal Employment Opportunity Tabulation 2014-2018 (5-year ACS)
2. Those promotable, trainable, and transferable in the region.	148	0	0.00%		0.00	Agency Workforce.
				100	0.02	Availability Percent.

AGENCY: Office of the Illinois Attorney General

Category: Technicians

Affirmative Action Group:

WOMEN Region: 1 Facility:

FACTORS	A Grand Total # 	B Aff. Action Group #	C Percentage Total %	D Value Weight %	E Weighted Factor %	Source of Statistics
1. Those having requisite skills in the region.	330,820	145,985	44.13%	100	44.13	Equal Employment Opportunity Tabulation 2014-2018 (5-year ACS)
2. Those promotable, trainable, and transferable in the region.	0	0	0.00%		0.00	Agency Workforce.
				100	35.30	Availability Percent.

AGENCY: Office of the Illinois Attorney General

Category: Technicians

Affirmative Action Group: BLACK or AFRICAN

AMERICAN Region: 1 Facility: 0

FACTORS	A Grand Total # 	B Aff. Action Group #	C Percentage Total %	D Value Weight %	E Weighted Factor %	Source of Statistics
1. Those having requisite skills in the region.	330,820	47,120	14.24%	100	14.24	Equal Employment Opportunity Tabulation 2014-2018 (5-year ACS)
2. Those promotable, trainable, and transferable in the region.	0	0	0.00%		0.00	Agency Workforce.
				100	11.39	Availability Percent.

AGENCY: Office of the Illinois Attorney General

Category: Technicians

Affirmative Action Group: **HISPANIC or LATINO**

FACTORS	A Grand Total #	B Aff. Action Group #	C Percentage Total %	D Value Weight %	E Weighted Factor %	Source of Statistics
1. Those having requisite skills in the region.	330,820	111,715	33.77%	100	33.77	Equal Employment Opportunity Tabulation 2014-2018 (5-year ACS)
2. Those promotable, trainable, and transferable in the region.	0	0	0.00%		0.00	Agency Workforce.
				100	27.02	Availability Percent.

AGENCY: Office of the Illinois Attorney General

Category: Technicians

Affirmative Action Group:

ASIAN

Region: 1 Facility: 0

FACTORS	A Grand Total #	B Aff. Action Group #	C Percentage Total %	D Value Weight %	E Weighted Factor %	Source of Statistics
1. Those having requisite skills in the region.	330,820	23,405	7.07%	100	7.07	Equal Employment Opportunity Tabulation 2014-2018 (5-year ACS)
2. Those promotable, trainable, and transferable in the region.	0	0	0.00%		0.00	Agency Workforce.
				100	5.66	Availability Percent.

AGENCY: Office of the Illinois Attorney General

Category: Technicians

Affirmative Action Group: AMERICAN INDIAN or ALASKAN NATIVE

Region: 1 Facility: 0

FACTORS	A Grand Total # 	B Aff. Action Group #	C Percentage Total %	D Value Weight %	E Weighted Factor %	Source of Statistics
1. Those having requisite skills in the region.	330,820	342	0.10%	100	0.10	Equal Employment Opportunity Tabulation 2014-2018 (5-year ACS)
2. Those promotable, trainable, and transferable in the region.	0	0	0.00%		0.00	Agency Workforce.
				100	0.08	Availability Percent.

AGENCY: Office of the Illinois Attorney General

Category: Technicians

Affirmative Action Group:
NATIVE HAWAIIAN or OTHER
PACIFIC ISLANDER

FACTORS	A Grand Total #	B Aff. Action Group #	C Percentage Total %	D Value Weight %	E Weighted Factor %	Source of Statistics
1. Those having requisite skills in the region.	330,820	90	0.03%	100	0.03	Equal Employment Opportunity Tabulation 2014-2018 (5-year ACS)
2. Those promotable, trainable, and transferable in the region.	0	0	0.00%		0.00	Agency Workforce.
				100	0.02	Availability Percent.

AGENCY: Office of the Illinois Attorney General

Category: Protective Service Workers

Affirmative Action Group:

WOMEN

Region: 1 Facility:

FACTORS	A Grand Total #	B Aff. Action Group #	C Percentage Total %	D Value Weight %	E Weighted Factor %	Source of Statistics
1. Those having requisite skills in the region.	96,814	23,370	24.14%	100	24.14	Equal Employment Opportunity Tabulation 2014-2018 (5-year ACS)
2. Those promotable, trainable, and transferable in the region.	0	0	0.00%		0.00	Agency Workforce.
				100	19.31	Availability Percent.

AGENCY: Office of the Illinois Attorney General

Category: Protective Service Workers

Affirmative Action Group: **BLACK or AFRICAN**

AMERICAN Region: 1 Facility: 0

FACTORS	A Grand Total #	B Aff. Action Group #	C Percentage Total %	D Value Weight %	E Weighted Factor %	Source of Statistics
1. Those having requisite skills in the region.	96,814	27,230	28.13%	100	28.13	Equal Employment Opportunity Tabulation 2014-2018 (5-year ACS)
2. Those promotable, trainable, and transferable in the region.	0	0	0.00%		0.00	Agency Workforce.
				100	22.50	Availability Percent.

AGENCY: Office of the Illinois Attorney General

Category: Protective Service Workers

Affirmative Action Group: **HISPANIC or LATINO**

FACTORS	A Grand Total #	B Aff. Action Group #	C Percentage Total %	D Value Weight %	E Weighted Factor %	Source of Statistics
1. Those having requisite skills in the region.	96,814	15,045	15.54%	100	15.54	Equal Employment Opportunity Tabulation 2014-2018 (5-year ACS)
2. Those promotable, trainable, and transferable in the region.	0	0	0.00%		0.00	Agency Workforce.
				100	12.43	Availability Percent.

AGENCY: Office of the Illinois Attorney General

Category: Protective Service Workers

Affirmative Action Group:

ASIAN Region: 1

Region: 1 Facility: 0

A Grand Total #	B Aff. Action Group #	C Percentage Total %	D Value Weight %	E Weighted Factor %	Source of Statistics
96,814	1,713	1.77%	100	1.77	Equal Employment Opportunity Tabulation 2014-2018 (5-year ACS)
0	0	0.00%	100	0.00	Agency Workforce. Availability Percent.
	# 96,814	Grand Total Aff. Action Group #	Grand Total Aff. Action Group Percentage Total % # # %	Grand Total Aff. Action Group Percentage Total Weight % Value Weight % # # % %	Grand Total Aff. Action Group Percentage Total Veight Value Weight Weight Factor % # # % % % 96,814 1,713 1.77% 100 1.77 0 0 0.00% 0.00

AGENCY: Office of the Illinois Attorney General

Category: Protective Service Workers

Affirmative Action Group: AMERICAN INDIAN or ALASKAN NATIVE

Region: 1 Facility: 0

FACTORS	A Grand Total #	B Aff. Action Group #	C Percentage Total %	D Value Weight %	E Weighted Factor %	Source of Statistics
1. Those having requisite skills in the region.	96,814	65	0.07%	100	0.07	Equal Employment Opportunity Tabulation 2014-2018 (5-year ACS)
2. Those promotable, trainable, and transferable in the region.	0	0	0.00%		0.00	Agency Workforce.
				100	0.05	Availability Percent.

AGENCY: Office of the Illinois Attorney General

Category: Protective Service Workers

Affirmative Action Group:
NATIVE HAWAIIAN or OTHER
PACIFIC ISLANDER

FACTORS	A Grand Total #	B Aff. Action Group #	C Percentage Total %	D Value Weight %	E Weighted Factor %	Source of Statistics
1. Those having requisite skills in the region.	96,814	4	0.00%	100	0.00	Equal Employment Opportunity Tabulation 2014-2018 (5-year ACS)
2. Those promotable, trainable, and transferable in the region.	0	0	0.00%		0.00	Agency Workforce.
				100	0.00	Availability Percent.

AGENCY: Office of the Illinois Attorney General

Category: Paraprofessionals

Affirmative Action Group:

WOMEN

Region: 1 Facility:

FACTORS	A Grand Total #	B Aff. Action Group #	C Percentage Total %	D Value Weight %	E Weighted Factor %	Source of Statistics
1. Those having requisite skills in the region.	2,336	1,410	60.36%	90	54.32	U. S. EEOC
2. Those promotable, trainable, and transferable in the region.	60	53	88.33%	10	8.83	Agency Workforce.
				100	50.53	Availability Percent.

AGENCY: Office of the Illinois Attorney General

Category: Page 1

Paraprofessionals

Affirmative Action Group: **BLACK or AFRICAN**

AMERICAN Region: 1 Facility: 0

FACTORS	A Grand Total #	B Aff. Action Group #	C Percentage Total %	D Value Weight %	E Weighted Factor %	Source of Statistics
1. Those having requisite skills in the region.	2,336	90	3.85%	90	3.47	U. S. EEOC
2. Those promotable, trainable, and transferable in the region.	60	27	45.00%	10	4.50	Agency Workforce.
				100	6.37	Availability Percent.

AGENCY: Office of the Illinois Attorney General

Category: Paraprofessionals

Affirmative Action Group: **HISPANIC or LATINO**

FACTORS	A Grand Total #	B Aff. Action Group #	C Percentage Total %	D Value Weight %	E Weighted Factor %	Source of Statistics
1. Those having requisite skills in the region.	2,336	71	3.04%	90	2.74	U. S. EEOC
2. Those promotable, trainable, and transferable in the region.	60	21	35.00%	10	3.50	Agency Workforce.
				100	4.99	Availability Percent.

AGENCY: Office of the Illinois Attorney General

Category: Paraprofessionals

Affirmative Action Group:

ASIAN Region: 1

Region: 1 Facility: 0

FACTORS	A Grand Total # 	B Aff. Action Group #	C Percentage Total %	D Value Weight %	E Weighted Factor %	Source of Statistics
1. Those having requisite skills in the region.	2,336	33	1.41%	100	1.41	U. S. EEOC
2. Those promotable, trainable, and transferable in the region.	60	0	0.00%		0.00	Agency Workforce.
				100	1.13	Availability Percent.

AGENCY: Office of the Illinois Attorney General

Category: Paraprofessionals

Affirmative Action Group: AMERICAN INDIAN or ALASKAN NATIVE

Region: 1 Facility: 0

FACTORS	A Grand Total #	B Aff. Action Group #	C Percentage Total %	D Value Weight %	E Weighted Factor %	Source of Statistics
1. Those having requisite skills in the region.	2,336	11	0.47%	100	0.47	U. S. EEOC
2. Those promotable, trainable, and transferable in the region.	60	0	0.00%	0	0.00	Agency Workforce.
				100	0.38	Availability Percent.

AGENCY: Office of the Illinois Attorney General

Category: Paraprofessionals

Affirmative Action Group:
NATIVE HAWAIIAN or OTHER
PACIFIC ISLANDER

FACTORS	A Grand Total #	B Aff. Action Group #	C Percentage Total %	D Value Weight %	E Weighted Factor %	Source of Statistics
1. Those having requisite skills in the region.	2,336	0	0.00%	0	0.00	U. S. EEOC
2. Those promotable, trainable, and transferable in the region.	60	0	0.00%		0.00	Agency Workforce.
				0	0.00	Availability Percent.

AGENCY: Office of the Illinois Attorney General

Category: Administrative Support

Affirmative Action Group:

WOMEN

Region: 1 Facility:

FACTORS	A Grand Total #	B Aff. Action Group #	C Percentage Total %	D Value Weight %	E Weighted Factor %	Source of Statistics
1. Those having requisite skills in the region.	1,020,190	631,390	61.89%	100	61.89	Equal Employment Opportunity Tabulation 2014-2018 (5-year ACS)
2. Those promotable, trainable, and transferable in the region.	0		0.00%	100	0.00	Agency Workforce. Availability Percent.

AGENCY: Office of the Illinois Attorney General

Category: Administrative Support

Affirmative Action Group: **BLACK or AFRICAN**

AMERICAN Region: 1 Facility: 0

FACTORS	A Grand Total # 	B Aff. Action Group #	C Percentage Total %	D Value Weight %	E Weighted Factor %	Source of Statistics
1. Those having requisite skills in the region.	1,020,190	145,780	14.29%	100	14.29	Equal Employment Opportunity Tabulation 2014-2018 (5-year ACS)
2. Those promotable, trainable, and transferable in the region.	0		0.00%		0.00	Agency Workforce.
				100	11.43	Availability Percent.

AGENCY: Office of the Illinois Attorney General

Category: Administrative Support

Affirmative Action Group: **HISPANIC or LATINO**

FACTORS	A Grand Total #	B Aff. Action Group #	C Percentage Total %	D Value Weight %	E Weighted Factor %	Source of Statistics
1. Those having requisite skills in the region.	1,020,190	192,010	18.82%	100	18.82	Equal Employment Opportunity Tabulation 2014-2018 (5-year ACS)
2. Those promotable, trainable, and transferable in the region.	0		0.00%		0.00	Agency Workforce.
				100	15.06	Availability Percent.

AGENCY: Office of the Illinois Attorney General

Category: Administrative Support

Affirmative Action Group:

ASIAN

Region: 1 Facility: 0

FACTORS	A Grand Total #	B Aff. Action Group #	C Percentage Total %	D Value Weight %	E Weighted Factor %	Source of Statistics
1. Those having requisite skills in the region.	1,020,190	56,040	5.49%	100	5.49	Equal Employment Opportunity Tabulation 2014-2018 (5-year ACS)
2. Those promotable, trainable, and transferable in the region.	0		0.00%		0.00	Agency Workforce.
				100	4.39	Availability Percent.

AGENCY: Office of the Illinois Attorney General

Category: Administrative Support

Affirmative Action Group: AMERICAN INDIAN or ALASKAN NATIVE

Region: 1 Facility: 0

FACTORS	A Grand Total #	B Aff. Action Group #	C Percentage Total %	D Value Weight %	E Weighted Factor %	Source of Statistics
1. Those having requisite skills in the region.	1,020,190	815	0.08%	100	0.08	Equal Employment Opportunity Tabulation 2014-2018 (5-year ACS)
2. Those promotable, trainable, and transferable in the region.	0		0.00%		0.00	Agency Workforce.
				100	0.06	Availability Percent.

AGENCY: Office of the Illinois Attorney General

Category: Administrative Support

Affirmative Action Group:
NATIVE HAWAIIAN or OTHER
PACIFIC ISLANDER

FACTORS	A Grand Total # 	B Aff. Action Group #	C Percentage Total %	D Value Weight %	E Weighted Factor %	Source of Statistics
1. Those having requisite skills in the region.	1,020,190	319	0.03%	100	0.03	Equal Employment Opportunity Tabulation 2014-2018 (5-year ACS)
2. Those promotable, trainable, and transferable in the region.	0		0.00%		0.00	Agency Workforce.
				100	0.03	Availability Percent.

AGENCY: Office of the Illinois Attorney General

Category: Skilled Craft Workers

Affirmative Action Group:

WOMEN

Region: 1 Facility:

FACTORS	A Grand Total #	B Aff. Action Group #	C Percentage Total %	D Value Weight %	E Weighted Factor %	Source of Statistics
1. Those having requisite skills in the region.	271,705	20,475	7.54%	100	7.54	Equal Employment Opportunity Tabulation 2014-2018 (5-year ACS)
2. Those promotable, trainable, and transferable in the region.			0.00%	100	6.03	Agency Workforce. Availability Percent.

AGENCY: Office of the Illinois Attorney General

Category: Skilled Craft Workers

Affirmative Action Group: **BLACK or AFRICAN**

AMERICAN Region: 1 Facility: 0

FACTORS	A Grand Total # 	B Aff. Action Group #	C Percentage Total %	D Value Weight %	E Weighted Factor %	Source of Statistics
1. Those having requisite skills in the region.	271,705	19,440	7.15%		0.00	Equal Employment Opportunity Tabulation 2014-2018 (5-year ACS)
2. Those promotable, trainable, and transferable in the region.	0		0.00%		0.00	Agency Workforce.
				0	0.00	Availability Percent.

AGENCY: Office of the Illinois Attorney General

Category: Skilled Craft Workers

Affirmative Action Group: **HISPANIC or LATINO**

FACTORS	A Grand Total #	B Aff. Action Group #	C Percentage Total %	D Value Weight %	E Weighted Factor %	Source of Statistics
1. Those having requisite skills in the region.	271,705	84,150	30.97%		0.00	Equal Employment Opportunity Tabulation 2014-2018 (5-year ACS)
2. Those promotable, trainable, and transferable in the region.	0		0.00%		0.00	Agency Workforce.
				0	0.00	Availability Percent.

AGENCY: Office of the Illinois Attorney General

Category: Skilled Craft Workers

Affirmative Action Group:

ASIAN Region: 1

Region: 1 Facility: 0

FACTORS	A Grand Total # 	B Aff. Action Group #	C Percentage Total %	D Value Weight %	E Weighted Factor %	Source of Statistics
1. Those having requisite skills in the region.	271,705	7,264	2.67%		0.00	Equal Employment Opportunity Tabulation 2014-2018 (5-year ACS)
2. Those promotable, trainable, and transferable in the region.	0		0.00%		0.00	Agency Workforce.
				0	0.00	Availability Percent.

AGENCY: Office of the Illinois Attorney General

Category: Skilled Craft Workers

Affirmative Action Group: AMERICAN INDIAN or ALASKAN NATIVE

Region: 1 Facility: 0

FACTORS	A Grand Total #	B Aff. Action Group #	C Percentage Total %	D Value Weight %	E Weighted Factor %	Source of Statistics
1. Those having requisite skills in the region.	271,705	234	0.09%		0.00	Equal Employment Opportunity Tabulation 2014-2018 (5-year ACS)
2. Those promotable, trainable, and transferable in the region.	0		0.00%		0.00	Agency Workforce.
				0	0.00	Availability Percent.

AGENCY: Office of the Illinois Attorney General

Category: Skilled Craft Workers

Affirmative Action Group: NATIVE HAWAIIAN or OTHER PACIFIC ISLANDER

FACTORS	A Grand Total #	B Aff. Action Group #	C Percentage Total %	D Value Weight %	E Weighted Factor %	Source of Statistics
1. Those having requisite skills in the region.	271,705	85	0.03%		0.00	Equal Employment Opportunity Tabulation 2014-2018 (5-year ACS)
2. Those promotable, trainable, and transferable in the region.	0		0.00%		0.00	Agency Workforce.
				0	0.00	Availability Percent.

AGENCY: Office of the Illinois Attorney General

Category: Service-Maintenance

Affirmative Action Group:

WOMEN
Region: 1
Facility:

FACTORS	A Grand Total #	B Aff. Action Group #	C Percentage Total %	D Value Weight %	E Weighted Factor %	Source of Statistics
1. Those having requisite skills in the region.	1,041,035	429,110	41.22%		0.00	Equal Employment Opportunity Tabulation 2014-2018 (5-year ACS)
2. Those promotable, trainable, and transferable in the region.			0.00%		0.00	Agency Workforce.
				0	0.00	Availability Percent.

AGENCY: Office of the Illinois Attorney General

Category: Service-Maintenance

Affirmative Action Group: BLACK or AFRICAN

AMERICAN Region: 1 Facility: 0

FACTORS	A Grand Total #	B Aff. Action Group #	C Percentage Total %	D Value Weight %	E Weighted Factor %	Source of Statistics
1. Those having requisite skills in the region.	1,041,035	189,020	18.16%		0.00	Equal Employment Opportunity Tabulation 2014-2018 (5-year ACS)
2. Those promotable, trainable, and transferable in the region.	0		0.00%		0.00	Agency Workforce.
				0	0.00	Availability Percent.

AGENCY: Office of the Illinois Attorney General

Category: Service-Maintenance

Affirmative Action Group: **HISPANIC or LATINO**

FACTORS	A Grand Total #	B Aff. Action Group #	C Percentage Total %	D Value Weight %	E Weighted Factor %	Source of Statistics
1. Those having requisite skills in the region.	1,041,035	356,850	34.28%		0.00	Equal Employment Opportunity Tabulation 2014-2018 (5-year ACS)
2. Those promotable, trainable, and transferable in the region.	0		0.00%		0.00	Agency Workforce.
				0	0.00	Availability Percent.

AGENCY: Office of the Illinois Attorney General

Category: Service-Maintenance

Affirmative Action Group:

ASIAN

Region: 1 Facility: 0

FACTORS	A Grand Total #	B Aff. Action Group #	C Percentage Total %	D Value Weight %	E Weighted Factor %	Source of Statistics
1. Those having requisite skills in the region.	1,041,035	54,100	5.20%		0.00	Equal Employment Opportunity Tabulation 2014-2018 (5-year ACS)
2. Those promotable, trainable, and transferable in the region.	0		0.00%		0.00	Agency Workforce.
				0	0.00	Availability Percent.

AGENCY: Office of the Illinois Attorney General

Category: Service-Maintenance

Affirmative Action Group: AMERICAN INDIAN or ALASKAN NATIVE

Region: 1 Facility: 0

FACTORS	A Grand Total # 	B Aff. Action Group #	C Percentage Total %	D Value Weight %	E Weighted Factor %	Source of Statistics
1. Those having requisite skills in the region.	1,041,035	1,279	0.12%		0.00	Equal Employment Opportunity Tabulation 2014-2018 (5-year ACS)
2. Those promotable, trainable, and transferable in the region.	0		0.00%		0.00	Agency Workforce.
				0	0.00	Availability Percent.

AGENCY: Office of the Illinois Attorney General

Category: Service-Maintenance

Affirmative Action Group:
NATIVE HAWAIIAN or OTHER
PACIFIC ISLANDER

FACTORS	A Grand Total # 	B Aff. Action Group #	C Percentage Total %	D Value Weight %	E Weighted Factor %	Source of Statistics
1. Those having requisite skills in the region.	1,041,035	169	0.02%		0.00	Equal Employment Opportunity Tabulation 2014-2018 (5-year ACS)
2. Those promotable, trainable, and transferable in the region.	0		0.00%		0.00	Agency Workforce.
				0	0.00	Availability Percent.

Workforce Analysis by Region

Agency: Office of the Illinois Attorney General Reporting Period: 7/1/21 to 6/30/22

Region: 1

					MA	LES					FEMALES				PERCENTAGES											
	Grand						AI/	NH							Al/	NH										
EEO Category	Total	Total	W	B/AA	H/L	Α	AN	OPI	PWD	Total	W	B/AA	H/L	Α	AN	OPI	PWD	М	F	W	B/AA	H/L	Α	AI/AN	NHOPI	PWD
Officials / Administrators	134	67	55	5	3	4				67	48	9	6	5	-1		1	50.00%	50.00%	76.87%	10.45%	6.72%	6.72%	-0.75%	0.00%	0.75%
Professionals	248	121	101	5	11	4			2	127	87	19	6	12	1	2		48.79%	51.21%	75.81%	9.68%	6.85%	6.45%	0.40%	0.81%	0.81%
Technicians	15	14	6	2	3	3				1	1							93.33%	6.67%	46.67%	13.33%	20.00%	20.00%	0.00%	0.00%	0.00%
Protective Service	17	16	10	6	0					1	1			0				94.12%	5.88%	64.71%	35.29%	0.00%	0.00%	0.00%	0.00%	0.00%
Para- professionals	72	20	11	4	4	1				52	20	15	16	1			1	27.78%	72.22%	43.06%	26.39%	27.78%	2.78%	0.00%	0.00%	1.39%
Administrative Support	97	12	3	7	2					85	15	42	28	0			1	12.37%	87.63%	18.56%	50.52%	30.93%	0.00%	0.00%	0.00%	1.03%
Skilled Craft	0	0								0								0.00%	0.00%	0.00%	0.00%	0.00%	0.00%	0.00%	0.00%	0.00%
Service / Maintenance	0	0								0								0.00%	0.00%	0.00%	0.00%	0.00%	0.00%	0.00%	0.00%	0.00%
TOTAL	583	250	186	29	23	12	0	0	2	333	172	85	56	18	0	2	3	42.88%	57.12%	61.41%	19.55%	13.55%	5.15%	0.00%	0.34%	0.86%

Ī	Grand Total Employees for Region 1:		Males:	250	Females:	333	Total Mind	orities:	225					
				42.88%		57.12%			38.59%					
	White: 358	B/AA:	114	H/L:	79	Asian:	30	Al/AN:	0	NHOPI:	2	PWD:	5	
	61.41%		19.55%		13.55%		5.15%		0.00%		0.34%		0.86%	

W=White B/AA=Black or African American H/L=Hispanic or Latino A=Asian Al/AN=American Indian or Alaskan Native NHOPI=Native Hawaiian or Other Pacific Islander PWD=People with Disabilities

DHR-9 (Rev. Feb. 2016)

Agency: Affirmative Action Group:

Office of the Illinois Attorney General **WOMEN**

Region 1

	Officials/ Administrators	Professionals	Technicians	Protective Service	Para- Professionals	Admin Support	Skilled Craft	Service/ Maintenance
Present Number of Employees	134	248	15	17	72	97	0	0
Availability Percent	35.43	45.44	35.30	19.31	50.53	49.51	6.03	0.00
Number Needed for Parity	47	112	5	3	36	48	0	0
Number of Affirmative Action Group Members Already Employed	67	127	1	1	52	85	0	0
Underutilization			4	2				

Agency: Affirmative Action Group: Office of the Illinois Attorney General BLACK or AFRICAN AMERICAN

Region 1

	Officials/ Administrators	Professionals	Technicians	Protective Service	Para- Professionals	Admin Support	Skilled Craft	Service/ Maintenance
Present Number of Employees	134	248	15	17	72	97	0	0
Availability Percent	7.45	9.65	11.39	22.50	6.37	11.43	0.00	0.00
Number Needed for Parity	9	23	1	3	4	11	0	0
Number of Affirmative Action Group Members Already Employed	14	24	2	6	19	49	0	0

Underutilization

Agency:

Office of the Illinois Attorney General

Affirmative Action Group: HISPANIC or LATINO Region 1

	Officials/ Administrators	Professionals	Technicians	Protective Service	Para- Professionals	Admin Support	Skilled Craft	Service/ Maintenance
Present Number of Employees	134	248	15	17	72	97	0	0
Availability Percent	7.73	8.81	27.02	12.43	4.99	15.06	0.00	0.00
Number Needed for Parity	10	21	4	2	3	14	0	0
Number of Affirmative Action Group Members Already Employed	9	17	3	0	20	30	0	0
Underutilization	1	4	1	2				

Agency:

Office of the Illinois Attorney General

Affirmative Action Group:

ASIAN

Region 1

	Officials/ Administrators	Professionals	Technicians	Protective Service	Para- Professionals	Admin Support	Skilled Craft	Service/ Maintenance
Present Number of Employees	134	248	15	17	72	97	0	0
Availability Percent	5.83	9.18	5.66	1.42	1.13	4.39	0.00	0.00
Number Needed for Parity	7	22	0	0	0	4	0	0
Number of Affirmative Action Group Members Already Employed	9	16	3	0	2	0	0	0

Underutilization

6

Office of the Illinois Attorney General Agency:

Affirmative Action Group: AMERICAN INDIAN or ALASKAN NATIVE Region 1

	Officials/ Administrators	Professionals	Technicians	Protective Service	Para- Professionals	Admin Support	Skilled Craft	Service/ Maintenance
Present Number of Employees	134	248	15	17	72	97	0	0
Availability Percent	0.10	0.08	0.08	0.05	0.38	0.06	0.00	0.00
Number Needed for Parity	0	0	0	0	0	0	0	0
Number of Affirmative Action Group Members Already Employed	-1	1	0	0	0	0	0	0

Underutilization 1

Agency: Office of the Illinois Attorney General
Affirmative Action Group: NATIVE HAWAIIAN or OTHER PACIFIC ISLANDER Region 1

	Officials/ Administrators	Professionals	Technicians	Protective Service	Para- Professionals	Admin Support	Skilled Craft	Service/ Maintenance
Present Number of Employees	134	248	15	17	72	97	0	0
Availability Percent	0.10	0.02	0.02	0.00	0.00	0.03	0.00	0.00
Number Needed for Parity	0	0	0	0	0	0	0	0
Number of Affirmative Action Group Members Already Employed	0	2	0	0	0	0	0	0

Underutilization

AGENCY: Office of the Illinois Attorney General

Category: Officials/Administrators

Affirmative Action Group:

WOMEN

Region: 7 Facility:

FACTORS	A Grand Total #	B Aff. Action Group #	C Percentage Total %	D Value Weight %	E Weighted Factor %	Source of Statistics
1. Those having requisite skills in the region.	30,405	12,585	41.39%	80	33.11	Equal Employment Opportunity Tabulation 2014-2018 (5-year ACS)
2. Those promotable, trainable, and transferable in the region.	100	62	62.00%	20	12.40	Agency Workforce.
				100	36.41	Availability Percent.

AGENCY: Office of the Illinois Attorney General

Category: Officials/Administrators

Affirmative Action Group: **BLACK or AFRICAN**

AMERICANRegion: 7
Facility: 0

FACTORS	A Grand Total # 	B Aff. Action Group #	C Percentage Total %	D Value Weight %	E Weighted Factor %	Source of Statistics
1. Those having requisite skills in the region.	30,405	1,285	4.23%	80	3.38	Equal Employment Opportunity Tabulation 2014-2018 (5-year ACS)
2. Those promotable, trainable, and transferable in the region.	100	2	2.00%	20	0.40	Agency Workforce.
				100	3.02	Availability Percent.

AGENCY: Office of the Illinois Attorney General

Category: Officials/Administrators

Affirmative Action Group: **HISPANIC or LATINO**

FACTORS	A Grand Total #	B Aff. Action Group #	C Percentage Total %	D Value Weight %	E Weighted Factor %	Source of Statistics
1. Those having requisite skills in the region.	30,405	427	1.40%	80	1.12	Equal Employment Opportunity Tabulation 2014-2018 (5-year ACS)
2. Those promotable, trainable, and transferable in the region.	100	0	0.00%	20	0.00	Agency Workforce.
				100	0.90	Availability Percent.

Office of the Illinois Attorney General AGENCY:

Category: Officials/Administrators Affirmative Action Group:

ASIAN

Region: 7 Facility:

FACTORS	A Grand Total #	B Aff. Action Group #	C Percentage Total %	D Value Weight %	E Weighted Factor %	Source of Statistics
1. Those having requisite skills in the region.	30,405	282	0.93%	80	0.74	Equal Employment Opportunity Tabulation 2014-2018 (5-year ACS)
2. Those promotable, trainable, and transferable in the region.	100	5	5.00%	20	1.00	Agency Workforce.
				100	1.39	Availability Percent.

AGENCY: Office of the Illinois Attorney General

Officials/Administrators Category:

Affirmative Action Group: AMERICAN INDIAN or **ALASKAN NATIVE**

Region: 7 Facility: 0

FACTORS	A Grand Total # 	B Aff. Action Group #	C Percentage Total %	D Value Weight %	E Weighted Factor %	Source of Statistics
1. Those having requisite skills in the region.	30,405	45	0.15%	100	0.15	Equal Employment Opportunity Tabulation 2014-2018 (5-year ACS)
2. Those promotable, trainable, and transferable in the region.	100	0	0.00%		0.00	Agency Workforce.
				100	0.12	Availability Percent.

AGENCY: Office of the Illinois Attorney General

Officials/Administrators Category:

Affirmative Action Group: NATIVE HAWAIIAN or OTHER **PACIFIC ISLANDER**

FACTORS	A Grand Total # 	B Aff. Action Group #	C Percentage Total %	D Value Weight %	E Weighted Factor %	Source of Statistics
1. Those having requisite skills in the region.	30,405	15	0.05%	0	0.00	Equal Employment Opportunity Tabulation 2014-2018 (5-year ACS)
2. Those promotable, trainable, and transferable in the region.	100	0	0.00%		0.00	Agency Workforce.
				0	0.00	Availability Percent.

AGENCY: Office of the Illinois Attorney General

Category: Professionals

Affirmative Action Group:

WOMEN
Region: 7

Region: 7 Facility:

FACTORS	A Grand Total #	B Aff. Action Group #	C Percentage Total %	D Value Weight %	E Weighted Factor %	Source of Statistics
1. Those having requisite skills in the region.	47,290	28,700	60.69%	80	48.55	Equal Employment Opportunity Tabulation 2014-2018 (5-year ACS)
2. Those promotable, trainable, and transferable in the region.	60	51	85.00%	20	17.00	Agency Workforce.
				100	52.44	Availability Percent.

AGENCY: Office of the Illinois Attorney General

Category: Professionals

Affirmative Action Group: **BLACK or AFRICAN**

AMERICAN Region: 7 Facility: 0

FACTORS	A Grand Total # 	B Aff. Action Group #	C Percentage Total %	D Value Weight %	E Weighted Factor %	Source of Statistics
1. Those having requisite skills in the region.	47,290	2,220	4.69%	80	3.76	Equal Employment Opportunity Tabulation 2014-2018 (5-year ACS)
2. Those promotable, trainable, and transferable in the region.	60	3	5.00%	20	1.00	Agency Workforce.
				100	3.80	Availability Percent.

Affirmative Action Group: HISPANIC or LATINO

Region: 7 Facility: 0

AGENCY: Office of the Illinois Attorney General

Category: Professionals

FACTORS	A Grand Total #	B Aff. Action Group #	C Percentage Total %	D Value Weight %	E Weighted Factor %	Source of Statistics
1. Those having requisite skills in the region.	47,290	844	1.78%	80	1.43	Equal Employment Opportunity Tabulation 2014-2018 (5-year ACS)
2. Those promotable, trainable, and transferable in the region.	60	1	1.67%	20	0.33	Agency Workforce.
				100	1.41	Availability Percent.

Office of the Illinois Attorney General AGENCY:

Category: Professionals Affirmative Action Group:

ASIAN

Region: 7 Facility:

FACTORS	A Grand Total # 	B Aff. Action Group #	C Percentage Total %	D Value Weight %	E Weighted Factor %	Source of Statistics
1. Those having requisite skills in the region.	47,290	1,683	3.56%	80	2.85	Equal Employment Opportunity Tabulation 2014-2018 (5-year ACS)
2. Those promotable, trainable, and transferable in the region.	60	1	1.67%	20	0.33	Agency Workforce.
				100	2.54	Availability Percent.

AGENCY: Office of the Illinois Attorney General

Professionals Category:

Affirmative Action Group: AMERICAN INDIAN or **ALASKAN NATIVE**

Region: 7 Facility: 0

FACTORS	A Grand Total # 	B Aff. Action Group #	C Percentage Total %	D Value Weight %	E Weighted Factor %	Source of Statistics
1. Those having requisite skills in the region.	47,290	39	0.08%	100	0.08	Equal Employment Opportunity Tabulation 2014-2018 (5-year ACS)
2. Those promotable, trainable, and transferable in the region.	60	0	0.00%	0	0.00	Agency Workforce.
				100	0.07	Availability Percent.

AGENCY: Office of the Illinois Attorney General

Category: Professionals Affirmative Action Group: **NATIVE HAWAIIAN or OTHER** PACIFIC ISLANDER

FACTORS	A Grand Total #	B Aff. Action Group #	C Percentage Total %	D Value Weight %	E Weighted Factor %	Source of Statistics
1. Those having requisite skills in the region.	47,290	64	0.14%	100	0.14	Equal Employment Opportunity Tabulation 2014-2018 (5-year ACS)
2. Those promotable, trainable, and transferable in the region.	60	0	0.00%	0	0.00	Agency Workforce.
				100	0.11	Availability Percent.

AGENCY: Office of the Illinois Attorney General

Category: Technicians

Affirmative Action Group:

WOMEN

Region: 7 Facility:

FACTORS	A Grand Total # 	B Aff. Action Group #	C Percentage Total %	D Value Weight %	E Weighted Factor %	Source of Statistics
1. Those having requisite skills in the region.	20,260	9,300	45.90%		0.00	Equal Employment Opportunity Tabulation 2014-2018 (5-year ACS)
2. Those promotable, trainable, and transferable in the region.			0.00%		0.00	Agency Workforce.
				0	0.00	Availability Percent.

AGENCY: Office of the Illinois Attorney General

Category: Technicians

Affirmative Action Group: **BLACK or AFRICAN**

AMERICANRegion: 7
Facility: 0

FACTORS	A Grand Total # 	B Aff. Action Group #	C Percentage Total %	D Value Weight %	E Weighted Factor %	Source of Statistics
1. Those having requisite skills in the region.	20,260	1,488	3.08%		0.00	Equal Employment Opportunity Tabulation Availability Percent.
2. Those promotable, trainable, and transferable in the region.	0		0.00%		0.00	Agency Workforce.
				0	0.00	Availability Percent.

AGENCY: Office of the Illinois Attorney General

Category: Technicians

Affirmative Action Group: **HISPANIC or LATINO**

FACTORS	A Grand Total #	B Aff. Action Group #	C Percentage Total %	D Value Weight %	E Weighted Factor %	Source of Statistics
1. Those having requisite skills in the region.	20,260	535	2.64%		0.00	Equal Employment Opportunity Tabulation 2014-2018 (5-year ACS)
2. Those promotable, trainable, and transferable in the region.	0		0.00%		0.00	Agency Workforce.
				0	0.00	Availability Percent.

AGENCY: Office of the Illinois Attorney General

Category: Technicians

Affirmative Action Group:

ASIAN Region: 7 Facility:

FACTORS	A Grand Total # 	B Aff. Action Group #	C Percentage Total %	D Value Weight %	E Weighted Factor %	Source of Statistics
1. Those having requisite skills in the region.	20,260	199	0.98%		0.00	Equal Employment Opportunity Tabulation 2014-2018 (5-year ACS)
2. Those promotable, trainable, and transferable in the region.	0		0.00%		0.00	Agency Workforce.
				0	0.00	Availability Percent.

AGENCY: Office of the Illinois Attorney General

Category: Technicians

Affirmative Action Group: AMERICAN INDIAN or ALASKAN NATIVE

Region: 7 Facility: 0

FACTORS	A Grand Total #	B Aff. Action Group #	C Percentage Total %	D Value Weight %	E Weighted Factor %	Source of Statistics
1. Those having requisite skills in the region.	20,260	64	0.32%		0.00	Equal Employment Opportunity Tabulation Availability Percent.
2. Those promotable, trainable, and transferable in the region.	0		0.00%		0.00	Agency Workforce.
				0	0.00	Availability Percent.

AGENCY: Office of the Illinois Attorney General

Category: Technicians

Affirmative Action Group:
NATIVE HAWAIIAN or OTHER
PACIFIC ISLANDER

FACTORS	A Grand Total #	B Aff. Action Group #	C Percentage Total %	D Value Weight %	E Weighted Factor %	Source of Statistics
1. Those having requisite skills in the region.	20,260	0	0.00%		0.00	Equal Employment Opportunity Tabulation 2014-2018 (5-year ACS)
2. Those promotable, trainable, and transferable in the region.	0		0.00%		0.00	Agency Workforce.
				0	0.00	Availability Percent.

AGENCY: Office of the Illinois Attorney General

Category: Protective Service Workers Affirmative Action Group:

WOMEN

Region: 7 Facility:

FACTORS	A Grand Total #	B Aff. Action Group #	C Percentage Total %	D Value Weight %	E Weighted Factor %	Source of Statistics
Those having requisite skills in the region.	5,278	1,164	22.05%		0.00	Equal Employment Opportunity Tabulation 2014-2018 (5-year ACS)
2. Those promotable, trainable, and transferable in the region.			0.00%		0.00	Agency Workforce.
				0	0.00	Availability Percent.

Office of the Illinois Attorney General Protective Service Workers AGENCY:

Category:

Affirmative Action Group: **BLACK or AFRICAN**

AMERICAN Region: 7 Facility: 0

FACTORS	A Grand Total #	B Aff. Action Group #	C Percentage Total %	D Value Weight %	E Weighted Factor %	Source of Statistics
1. Those having requisite skills in the region.	5,278	322	6.10%		0.00	Equal Employment Opportunity Tabulation 2014-2018 (5-year ACS)
2. Those promotable, trainable, and transferable in the region.	0		0.00%		0.00	Agency Workforce.
				0	0.00	Availability Percent.

AGENCY: Office of the Illinois Attorney General

Protective Service Workers Category:

Affirmative Action Group: **HISPANIC or LATINO**

FACTORS	A Grand Total #	B Aff. Action Group #	C Percentage Total %	D Value Weight %	E Weighted Factor %	Source of Statistics
1. Those having requisite skills in the region.	5,278	142	2.69%		0.00	Equal Employment Opportunity Tabulation 2014-2018 (5-year ACS)
2. Those promotable, trainable, and transferable in the region.	0		0.00%		0.00	Agency Workforce.
				0	0.00	Availability Percent.

AGENCY: Office of the Illinois Attorney General

Category: Protective Service Workers

Affirmative Action Group:

ASIAN Region: 7

Facility: 0

FACTORS	A Grand Total #	B Aff. Action Group #	C Percentage Total %	D Value Weight %	E Weighted Factor %	Source of Statistics
1. Those having requisite skills in the region.	5,278	10	0.19%		0.00	Equal Employment Opportunity Tabulation 2014-2018 (5-year ACS)
2. Those promotable, trainable, and transferable in the region.	0		0.00%		0.00	Agency Workforce.
				0	0.00	Availability Percent.

AGENCY: Office of the Illinois Attorney General

Category: Protective Service Workers

Affirmative Action Group: AMERICAN INDIAN or ALASKAN NATIVE

Region: 7 Facility: 0

FACTORS	A Grand Total # 	B Aff. Action Group #	C Percentage Total %	D Value Weight %	E Weighted Factor %	Source of Statistics
1. Those having requisite skills in the region.	5,278	10	0.19%		0.00	Equal Employment Opportunity Tabulation 2014-2018 (5-year ACS)
2. Those promotable, trainable, and transferable in the region.	0		0.00%		0.00	Agency Workforce.
				0	0.00	Availability Percent.

AGENCY: Office of the Illinois Attorney General

Category: Protective Service Workers

Affirmative Action Group:
NATIVE HAWAIIAN or OTHER
PACIFIC ISLANDER

FACTORS	A Grand Total #	B Aff. Action Group #	C Percentage Total %	D Value Weight %	E Weighted Factor %	Source of Statistics
1. Those having requisite skills in the region.	5,278	0	0.00%		0.00	Equal Employment Opportunity Tabulation 2014-2018 (5-year ACS)
2. Those promotable, trainable, and transferable in the region.	0		0.00%		0.00	Agency Workforce.
				0	0.00	Availability Percent.

AGENCY: Office of the Illinois Attorney General

Category: Paraprofessionals

Affirmative Action Group:

WOMEN Region: 7 Facility:

FACTORS	A Grand Total #	B Aff. Action Group #	C Percentage Total %	D Value Weight %	E Weighted Factor %	Source of Statistics
1. Those having requisite skills in the region.	239	137	57.32%	90	51.59	U. S. EEOC
2. Those promotable, trainable, and transferable in the region.	21	19	90.48%	10	9.05	Agency Workforce.
				100	48.51	Availability Percent.

AGENCY: Office of the Illinois Attorney General

Category: Paraprofessionals

Affirmative Action Group: **BLACK or AFRICAN**

AMERICANRegion: 7
Facility: 0

FACTORS	A Grand Total #	B Aff. Action Group #	C Percentage Total %	D Value Weight %	E Weighted Factor %	Source of Statistics
1. Those having requisite skills in the region.	239	36	15.06%	90	13.56	U. S. EEOC
2. Those promotable, trainable, and transferable in the region.	21	3	14.29%	10	1.43	Agency Workforce.
				100	11.99	Availability Percent.

AGENCY: Office of the Illinois Attorney General

Category: Paraprofessionals

Affirmative Action Group: **HISPANIC or LATINO**

FACTORS	A Grand Total #	B Aff. Action Group #	C Percentage Total %	D Value Weight %	E Weighted Factor %	Source of Statistics
1. Those having requisite skills in the region.	239	0	0.00%	0	0.00	U. S. EEOC
2. Those promotable, trainable, and transferable in the region.	21	1	4.76%	0	0.00	Agency Workforce.
				0	0.00	Availability Percent.

AGENCY: Office of the Illinois Attorney General

Category: Paraprofessionals

Affirmative Action Group:

ASIAN Region: 7 Facility:

FACTORS	A Grand Total #	B Aff. Action Group #	C Percentage Total %	D Value Weight %	E Weighted Factor %	Source of Statistics
1. Those having requisite skills in the region.	239	0	0.00%		0.00	U. S. EEOC
2. Those promotable, trainable, and transferable in the region.	21	1	4.76%	100	4.76	Agency Workforce.
				100	3.81	Availability Percent.

AGENCY: Office of the Illinois Attorney General

Category: Paraprofessionals

Affirmative Action Group: AMERICAN INDIAN or ALASKAN NATIVE

Region: 7 Facility: 0

FACTORS	A Grand Total #	B Aff. Action Group #	C Percentage Total %	D Value Weight %	E Weighted Factor %	Source of Statistics
1. Those having requisite skills in the region.	239	0	0.00%	0	0.00	U. S. EEOC
2. Those promotable, trainable, and transferable in the region.	21	0	0.00%	0	0.00	Agency Workforce.
				0	0.00	Availability Percent.

AGENCY: Office of the Illinois Attorney General

Category: Paraprofessionals

Affirmative Action Group:
NATIVE HAWAIIAN or OTHER
PACIFIC ISLANDER

FACTORS	A Grand Total #	B Aff. Action Group #	C Percentage Total %	D Value Weight %	E Weighted Factor %	Source of Statistics
1. Those having requisite skills in the region.	239	0	0.00%		0.00	U. S. EEOC
2. Those promotable, trainable, and transferable in the region.	21	0	0.00%	0	0.00	Agency Workforce.
				0	0.00	Availability Percent.

AGENCY: Office of the Illinois Attorney General

Category: Administrative Support Affirmative Action Group:

WOMEN

Region: 7 Facility:

FACTORS	A Grand Total # 	B Aff. Action Group #	C Percentage Total %	D Value Weight %	E Weighted Factor %	Source of Statistics
1. Those having requisite skills in the region.	55,430	38,150	68.83%	100	68.83	Equal Employment Opportunity Tabulation 2014-2018 (5-year ACS)
2. Those promotable, trainable, and transferable in the region.			0.00%		0.00	Agency Workforce.
				100	55.06	Availability Percent.

Office of the Illinois Attorney General Administrative Support AGENCY:

Category:

Affirmative Action Group: **BLACK or AFRICAN**

AMERICAN Region: 7 Facility: 0

FACTORS	A Grand Total # 	B Aff. Action Group #	C Percentage Total %	D Value Weight %	E Weighted Factor %	Source of Statistics
1. Those having requisite skills in the region.	55,430	4,060	7.32%	100	7.32	Equal Employment Opportunity Tabulation 2014-2018 (5-year ACS)
2. Those promotable, trainable, and transferable in the region.	0		0.00%		0.00	Agency Workforce.
				100	5.86	Availability Percent.

AGENCY: Office of the Illinois Attorney General

Administrative Support Category:

Affirmative Action Group: **HISPANIC or LATINO**

FACTORS	A Grand Total #	B Aff. Action Group #	C Percentage Total %	D Value Weight %	E Weighted Factor %	Source of Statistics
1. Those having requisite skills in the region.	55,430	933	1.68%	100	1.68	Equal Employment Opportunity Tabulation 2014-2018 (5-year ACS)
2. Those promotable, trainable, and transferable in the region.	0		0.00%		0.00	Agency Workforce.
				100	1.35	Availability Percent.

AGENCY: Office of the Illinois Attorney General

Category: Administrative Support

Affirmative Action Group:

ASIAN Region: 7 Facility:

FACTORS	A Grand Total #	B Aff. Action Group #	C Percentage Total %	D Value Weight %	E Weighted Factor %	Source of Statistics
1. Those having requisite skills in the region.	55,430	454	0.82%	100	0.82	Equal Employment Opportunity Tabulation 2014-2018 (5-year ACS)
2. Those promotable, trainable, and transferable in the region.	0		0.00%		0.00	Agency Workforce.
				100	0.66	Availability Percent.

AGENCY: Office of the Illinois Attorney General

Category: Administrative Support

Affirmative Action Group: AMERICAN INDIAN or ALASKAN NATIVE

Region: 7 Facility: 0

FACTORS	A Grand Total #	B Aff. Action Group #	C Percentage Total %	D Value Weight %	E Weighted Factor %	Source of Statistics
1. Those having requisite skills in the region.	55,430	62	0.11%	100	0.11	Equal Employment Opportunity Tabulation 2014-2018 (5-year ACS)
2. Those promotable, trainable, and transferable in the region.	0		0.00%		0.00	Agency Workforce.
				100	0.09	Availability Percent.

AGENCY: Office of the Illinois Attorney General

Category: Administrative Support

Affirmative Action Group:
NATIVE HAWAIIAN or OTHER
PACIFIC ISLANDER

FACTORS	A Grand Total #	B Aff. Action Group #	C Percentage Total %	D Value Weight %	E Weighted Factor %	Source of Statistics
1. Those having requisite skills in the region.	55,430	25	0.05%	100	0.05	Equal Employment Opportunity Tabulation 2014-2018 (5-year ACS)
2. Those promotable, trainable, and transferable in the region.	0		0.00%		0.00	Agency Workforce.
				100	0.04	Availability Percent.

AGENCY: Office of the Illinois Attorney General

Category: Skilled Craft Workers Affirmative Action Group:

WOMEN

Region: 7 Facility:

FACTORS	A Grand Total # 	B Aff. Action Group #	C Percentage Total %	D Value Weight %	E Weighted Factor %	Source of Statistics
1. Those having requisite skills in the region.	17,995	1,305	7.25%		0.00	Equal Employment Opportunity Tabulation 2014-2018 (5-year ACS)
2. Those promotable, trainable, and transferable in the region.			0.00%		0.00	Agency Workforce.
				0	0.00	Availability Percent.

Office of the Illinois Attorney General Skilled Craft Workers AGENCY:

Category:

Affirmative Action Group: **BLACK or AFRICAN**

AMERICAN Region: 7 Facility: 0

FACTORS	A Grand Total # 	B Aff. Action Group #	C Percentage Total %	D Value Weight %	E Weighted Factor %	Source of Statistics
1. Those having requisite skills in the region.	17,995	595	3.31%		0.00	Equal Employment Opportunity Tabulation 2014-2018 (5-year ACS)
2. Those promotable, trainable, and transferable in the region.	0		0.00%		0.00	Agency Workforce.
				0	0.00	Availability Percent.

AGENCY: Office of the Illinois Attorney General

Skilled Craft Workers Category:

Affirmative Action Group: **HISPANIC or LATINO**

FACTORS	A Grand Total #	B Aff. Action Group #	C Percentage Total %	D Value Weight %	E Weighted Factor %	Source of Statistics
1. Those having requisite skills in the region.	17,995	363	2.02%		0.00	Equal Employment Opportunity Tabulation 2014-2018 (5-year ACS)
2. Those promotable, trainable, and transferable in the region.	0		0.00%		0.00	Agency Workforce.
				0	0.00	Availability Percent.

AGENCY: Office of the Illinois Attorney General

Category: Skilled Craft Workers

Affirmative Action Group:

ASIAN Region: 7 Facility:

FACTORS	A Grand Total #	B Aff. Action Group #	C Percentage Total %	D Value Weight %	E Weighted Factor %	Source of Statistics
1. Those having requisite skills in the region.	17,995	14	0.08%		0.00	Equal Employment Opportunity Tabulation 2014-2018 (5-year ACS)
2. Those promotable, trainable, and transferable in the region.	0		0.00%		0.00	Agency Workforce.
				0	0.00	Availability Percent.

AGENCY: Office of the Illinois Attorney General

Category: Skilled Craft Workers

Affirmative Action Group: AMERICAN INDIAN or ALASKAN NATIVE

Region: 7 Facility: 0

FACTORS	A Grand Total #	B Aff. Action Group #	C Percentage Total %	D Value Weight %	E Weighted Factor %	Source of Statistics
1. Those having requisite skills in the region.	17,995	48	0.27%		0.00	Equal Employment Opportunity Tabulation 2014-2018 (5-year ACS)
2. Those promotable, trainable, and transferable in the region.	0		0.00%		0.00	Agency Workforce.
				0	0.00	Availability Percent.

AGENCY: Office of the Illinois Attorney General

Category: Skilled Craft Workers

Affirmative Action Group:
NATIVE HAWAIIAN or OTHER
PACIFIC ISLANDER

FACTORS	A Grand Total # 	B Aff. Action Group #	C Percentage Total %	D Value Weight %	E Weighted Factor %	Source of Statistics
1. Those having requisite skills in the region.	17,995	14	0.08%		0.00	Equal Employment Opportunity Tabulation 2014-2018 (5-year ACS)
2. Those promotable, trainable, and transferable in the region.	0		0.00%		0.00	Agency Workforce.
				0	0.00	Availability Percent.

AGENCY: Office of the Illinois Attorney General

Category: Service-Maintenance

Affirmative Action Group:

WOMEN

Region: 7 Facility:

FACTORS	A Grand Total # 	B Aff. Action Group #	C Percentage Total %	D Value Weight %	E Weighted Factor %	Source of Statistics
1. Those having requisite skills in the region.	64,345	28,970	45.02%		0.00	Equal Employment Opportunity Tabulation 2014-2018 (5-year ACS)
2. Those promotable, trainable, and transferable in the region.			0.00%		0.00	Agency Workforce.
				0	0.00	Availability Percent.

AGENCY: Office of the Illinois Attorney General

Category: Service-Maintenance

Affirmative Action Group: **BLACK or AFRICAN**

AMERICANRegion: 7
Facility: 0

FACTORS	A Grand Total # 	B Aff. Action Group #	C Percentage Total %	D Value Weight %	E Weighted Factor %	Source of Statistics
1. Those having requisite skills in the region.	64,345	6,719	10.44%		0.00	Equal Employment Opportunity Tabulation 2014-2018 (5-year ACS)
2. Those promotable, trainable, and transferable in the region.	0		0.00%		0.00	Agency Workforce.
				0	0.00	Availability Percent.

AGENCY: Office of the Illinois Attorney General

Category: Service-Maintenance

Affirmative Action Group: **HISPANIC or LATINO**

FACTORS	A Grand Total #	B Aff. Action Group #	C Percentage Total %	D Value Weight %	E Weighted Factor %	Source of Statistics
1. Those having requisite skills in the region.	64,345	1,760	2.74%		0.00	Equal Employment Opportunity Tabulation 2014-2018 (5-year ACS)
2. Those promotable, trainable, and transferable in the region.	0		0.00%		0.00	Agency Workforce.
				0	0.00	Availability Percent.

AGENCY: Office of the Illinois Attorney General

Category: Service-Maintenance

Affirmative Action Group:

ASIAN Region: 7 Facility:

FACTORS	A Grand Total #	B Aff. Action Group #	C Percentage Total %	D Value Weight %	E Weighted Factor %	Source of Statistics
1. Those having requisite skills in the region.	64,345	652	1.01%		0.00	Equal Employment Opportunity Tabulation 2014-2018 (5-year ACS)
2. Those promotable, trainable, and transferable in the region.	0		0.00%	0	0.00	Agency Workforce. Availability Percent.
				3	0.00	Artanability i oroonia

AGENCY: Office of the Illinois Attorney General

Category: Service-Maintenance

Affirmative Action Group: AMERICAN INDIAN or ALASKAN NATIVE

Region: 7 Facility: 0

FACTORS	A Grand Total #	B Aff. Action Group #	C Percentage Total %	D Value Weight %	E Weighted Factor %	Source of Statistics
1. Those having requisite skills in the region.	64,345	26	0.04%		0.00	Equal Employment Opportunity Tabulation 2014-2018 (5-year ACS)
2. Those promotable, trainable, and transferable in the region.	0		0.00%		0.00	Agency Workforce.
				0	0.00	Availability Percent.

AGENCY: Office of the Illinois Attorney General

Category: Service-Maintenance

Affirmative Action Group:
NATIVE HAWAIIAN or OTHER
PACIFIC ISLANDER

FACTORS	A Grand Total # 	B Aff. Action Group #	C Percentage Total %	D Value Weight %	E Weighted Factor %	Source of Statistics
1. Those having requisite skills in the region.	64,345	23	0.04%		0.00	Equal Employment Opportunity Tabulation 2014-2018 (5-year ACS)
2. Those promotable, trainable, and transferable in the region.	0		0.00%		0.00	Agency Workforce.
				0	0.00	Availability Percent.

Workforce Analysis by Region

Agency: Office of the Illinois Attorney General Reporting Period: 7/1/21 to 6/30/22

Region: 7

					MA	LES				FEMALES				PERCENTAGES												
	Grand						Al/	NH							Al/	NH										
EEO Category	Total	Total	W	B/AA	H/L	Α	AN	OPI	PWD	Total	W	B/AA	H/L	Α	AN	OPI	PWD	М	F	W	B/AA	H/L	Α	AI/AN	NHOPI	PWD
Officials / Administrators	36	16	14	2						20	17	2	1				2	44.44%	55.56%	86.11%	11.11%	2.78%	0.00%	0.00%	0.00%	5.56%
	30	10	14							20	- 17		'					44.4470	33.30 /6	00.1176	11.1170	2.7070	0.0076	0.0078	0.0078	3.3076
Professionals	55	27	26			1				28	26	-1		3			1	49.09%	50.91%	94.55%	-1.82%	0.00%	7.27%	0.00%	0.00%	1.82%
Technicians	4	2	2						1	2	1			1				50.00%	50.00%	75.00%	0.00%	0.00%	25.00%	0.00%	0.00%	25.00%
Protective Service	5	4	3	1						1	1							80.00%	20.00%	80.00%	20.00%	0.00%	0.00%	0.00%	0.00%	0.00%
Para- professionals	33	4	4							29	27	2					1	12.12%	87.88%	93.94%	6.06%	0.00%	0.00%	0.00%	0.00%	3.03%
Administrative Support	43	4	3	1						39	33	4	1	1				9.30%	90.70%	83.72%	11.63%	2.33%	2.33%	0.00%	0.00%	0.00%
Skilled Craft	5	4	4							1	1							80.00%	20.00%	100.00%	0.00%	0.00%	0.00%	0.00%	0.00%	0.00%
Service / Maintenance	3	3	3							0								100.00%	0.00%	100.00%	0.00%	0.00%	0.00%	0.00%	0.00%	0.00%
TOTAL	184	64	59	4	0	1	0	0	1	120	106	7	2	5	0	0	4	34.78%	65.22%	89.67%	5.98%	1.09%	3.26%	0.00%	0.00%	2.72%

Grand T	tal Employees for Region 7:		Males:	64 34.78%	Females:	120 65.22%	Total Mino	rities:	19 10.33%				
Wh	te: 165 89.67%	B/AA:	11 5.98%	H/L:	2 1.09%	Asian:	6 3.26%	AI/AN:	0 0.00%	NHOPI:	0 0.00%	PWD:	5 2.72%

W=White B/AA=Black or African American H/L=Hispanic or Latino A=Asian Al/AN=American Indian or Alaskan Native NHOPI=Native Hawaiian or Other Pacific Islander PWD=People with Disabilities

DHR-9 (Rev. Feb. 2016)

Agency: Affirmative Action Group: Office of the Illinois Attorney General **WOMEN** Region 7

	Officials/ Administrators	Professionals	Technicians	Protective Service	Para- Professionals	Admin Support	Skilled Craft	Service/ Maintenance
Present Number of Employees	36	55	4	5	33	43	5	3
Availability Percent	36.41	52.44	0.00	0.00	48.51	55.06	0.00	0.00
Number Needed for Parity	13	28	0	0	16	23	0	0
Number of Affirmative Action Group Members Already Employed	20	28	2	1	29	39	1	0

Underutilization

Agency: Affirmative Action Group: Office of the Illinois Attorney General BLACK or AFRICAN AMERICAN

3

Region 7

1

	Officials/ Administrators	Professionals	Technicians	Protective Service	Para- Professionals	Admin Support	Skilled Craft	Service/ Maintenance
Present Number of Employees	36	55	4	5	33	43	5	3
Availability Percent	3.02	3.80	0.00	0.00	11.99	5.86	0.00	0.00
Number Needed for Parity	1	2	0	0	3	2	0	0
Number of Affirmative Action Group Members Already Employed	4	-1	0	1	2	5	0	0

Underutilization

Agency:

Office of the Illinois Attorney General **HISPANIC or LATINO**

Affirmative Action Group:

Region 7

	Officials/ Administrators	Professionals	Technicians	Protective Service	Para- Professionals	Admin Support	Skilled Craft	Service/ Maintenance
Present Number of Employees	36	55	4	5	33	43	5	3
Availability Percent	0.90	1.41	0.00	0.00	0.00	1.35	0.00	0.00
Number Needed for Parity	0	0	0	0	0	0	0	0
Number of Affirmative Action Group Members Already Employed	1	0	0	0	0	1	0	0

Underutilization

Agency:

Office of the Illinois Attorney General

Affirmative Action Group: **ASIAN** Region 7

	Officials/ Administrators	Professionals	Technicians	Protective Service	Para- Professionals	Admin Support	Skilled Craft	Service/ Maintenance
Present Number of Employees	36	55	4	5	33	43	5	3
Availability Percent	1.39	2.54	0.00	0.00	3.81	0.66	0.00	0.00
Number Needed for Parity	0	1	0	0	1	0	0	0
Number of Affirmative Action Group Members Already Employed	0	4	1	0	0	1	0	0

Underutilization

1

Agency: Office of the Illinois Attorney General

Affirmative Action Group: AMERICAN INDIAN or ALASKAN NATIVE Region 7

	Officials/ Administrators	Professionals	Technicians	Protective Service	Para- Professionals	Admin Support	Skilled Craft	Service/ Maintenance
Present Number of Employees	36	55	4	5	33	43	5	3
Availability Percent	0.12	0.07	0.00	0.00	0.00	0.09	0.00	0.00
Number Needed for Parity	0	0	0	0	0	0	0	0
Number of Affirmative Action Group Members Already Employed	0	0	0	0	0	0	0	0

Underutilization

Agency: Office of the Illinois Attorney General

Affirmative Action Group: NATIVE HAWAIIAN or OTHER PACIFIC ISLANDER Region 7

	Officials/ Administrators	Professionals	Technicians	Protective Service	Para- Professionals	Admin Support	Skilled Craft	Service/ Maintenance
Present Number of Employees	36	55	4	5	33	43	5	3
Availability Percent	0.00	0.11	0.00	0.00	0.00	0.04	0.00	0.00
Number Needed for Parity	0	0	0	0	0	0	0	0
Number of Affirmative Action Group Members Already Employed	0	0	0	0	0	0	0	0

Underutilization

AGENCY:

Category: Professionals Affirmative Action Group:

WOMEN

Region: 8 Facility:

FACTORS	A Grand Total #	B Aff. Action Group #	C Percentage Total %	D Value Weight %	E Weighted Factor %	Source of Statistics
1. Those having requisite skills in the region.	44,860	27,640	61.61%	80	49.29	Equal Employment Opportunity Tabulation 2014-2018 (5-year ACS)
2. Those promotable, trainable, and transferable in the region.	4	4	100.00%	20	20.00	Agency Workforce.
				100	55.43	Availability Percent.

AGENCY: 0 Category:

Professionals

Affirmative Action Group: **BLACK or AFRICAN**

AMERICAN

Region: 8 Facility: 0

FACTORS	A Grand Total #	B Aff. Action Group #	C Percentage Total %	D Value Weight %	E Weighted Factor %	Source of Statistics
1. Those having requisite skills in the region.	44,860	3,603	8.03%	100	8.03	Equal Employment Opportunity Tabulation 2014-2018 (5-year ACS)
2. Those promotable, trainable, and transferable in the region.	4	0	0.00%		0.00	Agency Workforce.
				100	6.43	Availability Percent.

AGENCY: 0

Category:

Professionals

Affirmative Action Group: **HISPANIC or LATINO**

Region: 8 0 Facility:

FACTORS	A Grand Total #	B Aff. Action Group #	C Percentage Total %	D Value Weight %	E Weighted Factor %	Source of Statistics
1. Those having requisite skills in the region.	44,860	904	2.02%	100	2.02	Equal Employment Opportunity Tabulation 2014-2018 (5-year ACS)
2. Those promotable, trainable, and transferable in the region.	4	0	0.00%		0.00	Agency Workforce.
				100	1.61	Availability Percent.

AGENCY: 0

Category: Professionals

Affirmative Action Group:

ASIAN

Region: 8 Facility: 0

FACTORS	A Grand Total #	B Aff. Action Group #	C Percentage Total %	D Value Weight %	E Weighted Factor %	Source of Statistics
1. Those having requisite skills in the region.	44,860	810	1.81%	100	1.81	Equal Employment Opportunity Tabulation 2014-2018 (5-year ACS)
2. Those promotable, trainable, and transferable in the region.	4	0	0.00%		0.00	Agency Workforce.
				100	1.44	Availability Percent.

AGENCY: 0

Category:

Professionals

Affirmative Action Group: AMERICAN INDIAN or ALASKAN NATIVE

Region: 8 Facility: 0

FACTORS	A Grand Total # 	B Aff. Action Group #	C Percentage Total %	D Value Weight %	E Weighted Factor %	Source of Statistics
1. Those having requisite skills in the region.	44,860	24	0.05%	100	0.05	Equal Employment Opportunity Tabulation 2014-2018 (5-year ACS)
2. Those promotable, trainable, and transferable in the region.	4	0	0.00%	100	0.00	Agency Workforce. Availability Percent.
				100	0.04	Availability Fercent.

AGENCY: 0

Category: Professionals

Affirmative Action Group: NATIVE HAWAIIAN or OTHER PACIFIC ISLANDER

FACTORS	A Grand Total # 	B Aff. Action Group #	C Percentage Total %	D Value Weight %	E Weighted Factor %	Source of Statistics
1. Those having requisite skills in the region.	44,860	0	0.00%	100	0.00	Equal Employment Opportunity Tabulation 2014-2018 (5-year ACS)
2. Those promotable, trainable, and transferable in the region.	4		0.00%		0.00	Agency Workforce.
				100	0.00	Availability Percent.

Workforce Analysis by Region

Agency: Office of the Illinois Attorney General Reporting Period: 7/1/22 to 6/30/22

Region: 8

					MALES	3						F	EMALE	S								PERCEN	TAGES			
EEO Category	Grand Total	Total	W	B/AA	H/L	Δ	AI / AN	NH OPI	PWD	Total	W	B/AA	H/L	Α	AI / AN	NH OPI	PWD	М	F	W	B/AA	H/L	Α	Al/AN	NHOPI	PWD
Officials /	rotai	rotar	· · ·	D// U.C	1		7.11	0.1	<u> </u>	Total	· · ·	Direct	I		7.01	<u> </u>	1 111	- "	<u> </u>	I	<i>D</i> // 0 (,,	7.07.01	1411011	
Administrators	5	1	4	0	0	0	0	0	1	4	4	0	0	0	0	0	_	20.00%	80.00%	100.00%	0.00%	0.00%	0.00%	0.00%	0.00%	20.00%
7 turrimotratoro	3	'	'	0	U	0	0	0		4	-	0	U	U	U	U	-	20.0076	00.0076	100.00 /6	0.0076	0.0076	0.00%	0.00%	0.00%	20.00%
Professionals	11	2	2	0	0	0	0	0	0	9	8	1	0	0	0	0	0	18.18%	81.82%	90.91%	9.09%	0.00%	0.00%	0.00%	0.00%	0.00%
Technicians	0	0	0	0	0	0	0	0	0	0	0	0	0	0	0	0	0	0.00%	0.00%	0.00%	0.00%	0.00%	0.00%	0.00%	0.00%	0.00%
Protective																										
Service	2	2	2	0	0	0	0	0	0	0	0	0	0	0	0	0	0	100.00%	0.00%	100.00%	0.00%	0.00%	0.00%	0.00%	0.00%	0.00%
Para-																										
professionals	3	0	0	0	0	0	0	0	0	3	3	0	0	0	0	0	0	0.00%	100.00%	100.00%	0.00%	0.00%	0.00%	0.00%	0.00%	0.00%
Administrative																										
Support	4	1	1	0	0	0	0	0	0	3	3	0	0	0	0	0	0	25.00%	75.00%	100.00%	0.00%	0.00%	0.00%	0.00%	0.00%	0.00%
01:11 10 6																										
Skilled Craft	0	0								0								0.00%	0.00%	0.00%	0.00%	0.00%	0.00%	0.00%	0.00%	0.00%
Service /																										
Maintenance	0	0								0								0.00%	0.00%	0.00%	0.00%	0.00%	0.00%	0.00%	0.00%	0.00%
TOTAL	25	6	6	0	0	0	0	0	1	19	18	1	0	0	0	0	0	24.00%	76.00%	96.00%	4.00%	0.00%	0.00%	0.00%	0.00%	4.00%

Grand Total Employees for Region 8:	Males: 6 24.00%	Females: 19 76.00%	Total Minorities:	1 4.00%	
White: 24 Black/African American: 96.00%	1 Hispanic/Latino:	0 Asian: 0.00%	0 Al/AN: 0 0.00%	NHOPI: 0 0.00%	PWD: 1 4.00%

W=White B/AA=Black or African American H/L=Hispanic or Latino A=Asian Al/AN=American Indian or Alaskan Native NHOPI=Native Hawaiian or Other Pacific Islander PWD=People with Disabilities DHR-9 (Rev. Feb. 2016)

Agency: Affirmative Action Group:

Office of the Illinois Attorney General **WOMEN** Region 8

	Officials/ Administrators	Professionals	Technicians	Protective Service	Para- Professionals	Admin Support	Skilled Craft	Service/ Maintenance
Present Number of Employees	5	11	0	2	3	4	0	0
Availability Percent	0.00	55.43	31.57	0.00	0.00	0.00	0.00	0.00
Number Needed for Parity	0	6	0	0	0	0	0	0
Number of Affirmative Action Group Members Already Employed	4	9	0	0	3	3	0	0

Underutilization

Agency: Affirmative Action Group: Office of the Illinois Attorney General BLACK or AFRICAN AMERICAN

Region 8

	Officials/ Administrators	Professionals	Technicians	Protective Service	Para- Professionals	Admin Support	Skilled Craft	Service/ Maintenance
Present Number of Employees	5	11	0	2	3	4	0	0
Availability Percent	0.00	6.43	0.00	0.00	0.00	0.00	0.00	0.00
Number Needed for Parity	0	0	0	0	0	0	0	0
Number of Affirmative Action Group Members Already Employed	0	1	0	0	0	0	0	0

Underutilization

Agency:

Office of the Illinois Attorney General **HISPANIC or LATINO**

Affirmative Action Group: HISPANIC or LATING

Region 8

	Officials/ Administrators	Professionals	Technicians	Protective Service	Para- Professionals	Admin Support	Skilled Craft	Service/ Maintenance
Present Number of Employees	5	11	0	2	3	4	0	0
Availability Percent	0.00	1.61	0.00	0.00	0.00	0.00	0.00	0.00
Number Needed for Parity	0	0	0	0	0	0	0	0
Number of Affirmative Action Group Members Already Employed	0	0	0	0	0	0	0	0

Underutilization

Agency:
Affirmative Action Group

Office of the Illinois Attorney General

Affirmative Action Group: ASIA

ASIAN

Region 8

	Officials/ Administrators	Professionals	Technicians	Protective Service	Para- Professionals	Admin Support	Skilled Craft	Service/ Maintenance
Present Number of Employees	5	11	0	2	3	4	0	0
Availability Percent	0.00	1.44	0.00	0.00	0.00	0.00	0.00	0.00
Number Needed for Parity	0	0	0	0	0	0	0	0
Number of Affirmative Action Group Members Already Employed	0	0	0	0	0	0	0	0

Underutilization

Utilization Analysis

Agency: Office of the Illinois Attorney General

Affirmative Action Group: AMERICAN INDIAN or ALASKAN NATIVE Region 8

	Officials/ Administrators	Professionals	Technicians	Protective Service	Para- Professionals	Admin Support	Skilled Craft	Service/ Maintenance
Present Number of Employees	5	11	0	2	3	4	0	0
Availability Percent	0.00	0.04	0.00	0.00	0.00	0.00	0.00	0.00
Number Needed for Parity	0	0	0	0	0	0	0	0
Number of Affirmative Action Group Members Already Employed	0	0	0	0	0	0	0	0

Underutilization

Agency: Office of the Illinois Attorney General

Affirmative Action Group: NATIVE HAWAIIAN or OTHER PACIFIC ISLANDER Region 8

	Officials/ Administrators	Professionals	Technicians	Protective Service	Para- Professionals	Admin Support	Skilled Craft	Service/ Maintenance
Present Number of Employees	5	11	0	2	3	4	0	0
Availability Percent	0.00	0.00	0.00	0.00	0.00	0.00	0.00	0.00
Number Needed for Parity	0	0	0	0	0	0	0	0
Number of Affirmative Action Group Members Already Employed	0	0	0	0	0	0	0	0

Underutilization

Underutilization Summary by Region

Name of Agency: Fiscal Year:

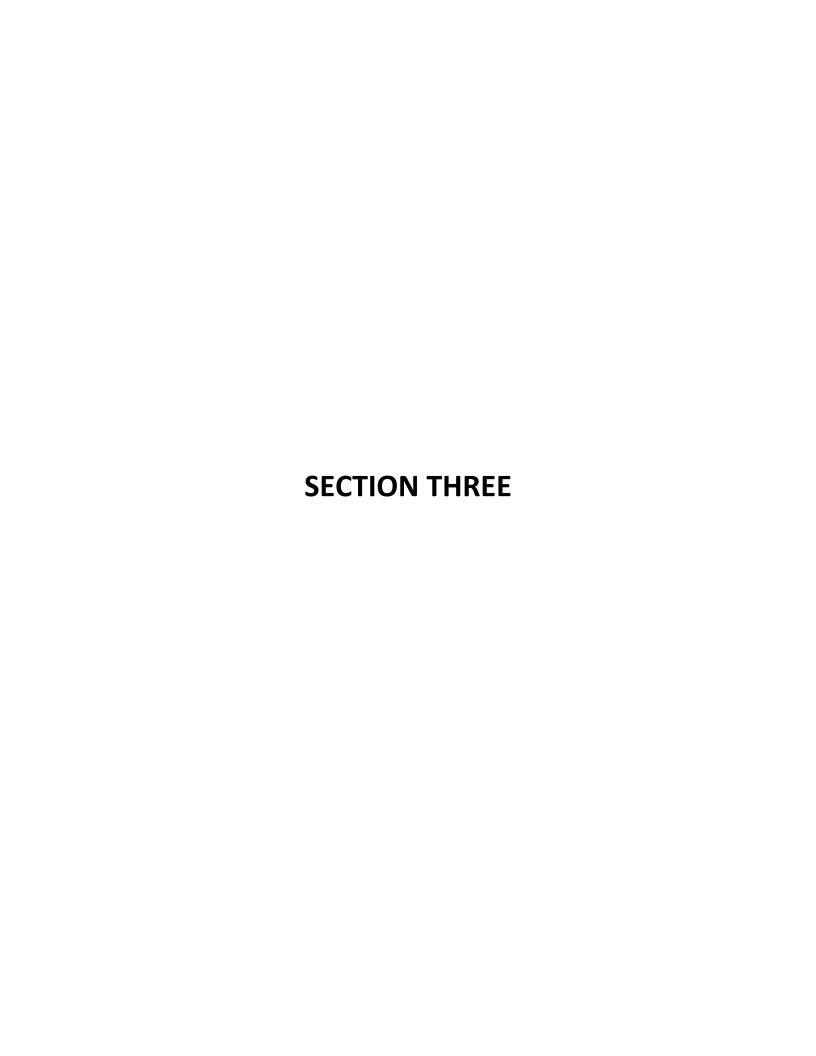
Region		Offici	als and A	Administ	rators				Professi	onals					Technic	ians				Protecti	ve Servio	e Worke	ers	
	Women	B/AA	H/L	Α	AI/AN	NHOPI	Women	B/AA	H/L	Α	AI/AN	NHOPI	Women	B/AA	H/L	Α	AI/AN	NHOPI	Women	B/AA	H/L	Α	AI/AN	NHOPI
1			1		1				4	6			4		1				2		2			
2																								
3																								
4																								
5																								
6																								
7								3																
8																								
9																								
10								•											·					
Total	0	0	1	0	1	0	0	3	4	6	0	0	4	0	1	0	0	0	2	0	2	0	0	0

Region			Parapro	fessiona	ls			Adn	ninistrativ	ve Suppo	ort			Skil	led Craft	Workers	S			Se	rvice-Ma	intenanc	е	
	Women	B/AA	H/L	Α	AI/AN	NHOPI	Women	B/AA	H/L	Α	AI/AN	NHOPI	Women	B/AA	H/L	Α	AI/AN	NHOPI	Women	B/AA	H/L	Α	AI/AN	NHOPI
1										4														
2																								
3																								
4																								
5																								
6																								
7		1		1																				
8																								
9																								
10																								
Total	0	1	0	1	0	0	0	0	0	4	0	0	0	0	0	0	0	0	0	0	0	0	0	0

Total underutilization for Women:	6	Total underutilization for Black or African American:	4	Total underutilization for Hispanic or Latino: 8	
Total underutilization for Asian:	11	Total underutilization for American Indian or Alaskan Native:	1	Total underutilization for Native Hawaiian or Other Pacific Islander:	0

Note: If no calculations are necessary in any region where the agency does not have a facility or because there are less than ten employees in the EEO category in that region, leave that box blank.

W= Women B/AA = Black or African American H/L = Hispanic or Latino A = Asian Al/AN = American Indian or Alaskan Native NHOPI= Native Hawaiian or Other Pacific Islander DHR 11-AAP (Rev. Feb. 2016)



FY 2023 PROGRAM GOALS

Problem Areas:

The external workforce analysis reveals an underutilization of one Hispanic/Latino and one Asian Officials/Administrators, three Black/African-American, four Hispanic/Latino, and six Asian Professionals, four Women and one Hispanic/Latino Technicians, two Hispanic/Latino Protective Service Worker, one Black/African-American and one Asian Paraprofessional, and four Asian Administrative Support.

Goals:

- (a) To gradually achieve parity in all job categories currently reflecting underutilization.
- (b) To increase diversity among our workforce in all offices in Illinois.

Objectives:

- (a) To continue and enhance the Office's Community Outreach Program consisting of actively recruiting minorities and females via university career days, job fairs, visits to Illinois universities and law schools, and public service announcements. Our intention is to generate a pool of qualified applicants to fill vacancies in the Office of the Attorney General, particularly in underutilized categories.
- (b) To expand the Office's unpaid Internship Programs to provide minority high school, college, and law students opportunities to work in the Attorney General's Office in an effort to encourage their future consideration of employment with our office and state government in general.
- (c) To provide employees with the opportunity for professional growth by encouraging their participation in the Office's internal education and training programs.
- (d) To continue increasing our outreach to minorities, women, and people with disabilities throughout Illinois.
- (e) To develop and implement a program providing diversity training for all existing employees and new hires (to be incorporated as a part of new-hire orientation).

Action Item Maintain Community Outreach Program	Assignment Responsibility Gov. & Community Relations	Completion Target Date On-going	Monitoring Procedure Director of HR EEO Officer
Continue/improve Internship, Law Clerk Program	HR staff Atty. Recruitment, Prof. Dev, and Diversity	On-going	Director of HR EEO Officer Director of Attorney Recruiting, Professional Development, and Diversity
Attend job fairs focusing on minority students and/or graduates to generate qualified applicant pool Submit job postings to Minority bar associations and Deans of Multicultural and Minority Affairs at local law schools	HR staff, EEO Officer, Atty. Recruiting, Prof. Dev, and Diversity	On-going	Director of HR Director of Attorney Recruiting, Professional Development, and Diversity
Provide Sexual Harassment training for all new hires	HR Staff	On-going	Director of HR EEO Officer
Develop and implement a diversity training program for existing employees and new hires	HR Staff	On-going	Director of HR EEO Officer

FY 2023 NUMERICAL GOALS

Problem Areas:

The external workforce analysis reveals an underutilization of one Hispanic/Latino and one Asian Officials/Administrators, three Black/African-American, four Hispanic/Latino, and six Asian Professionals, four Women and one Hispanic/Latino Technicians, two Hispanic/Latino Protective Service Worker, one Black/African-American and one Asian Paraprofessional, and four Asian Administrative Support.

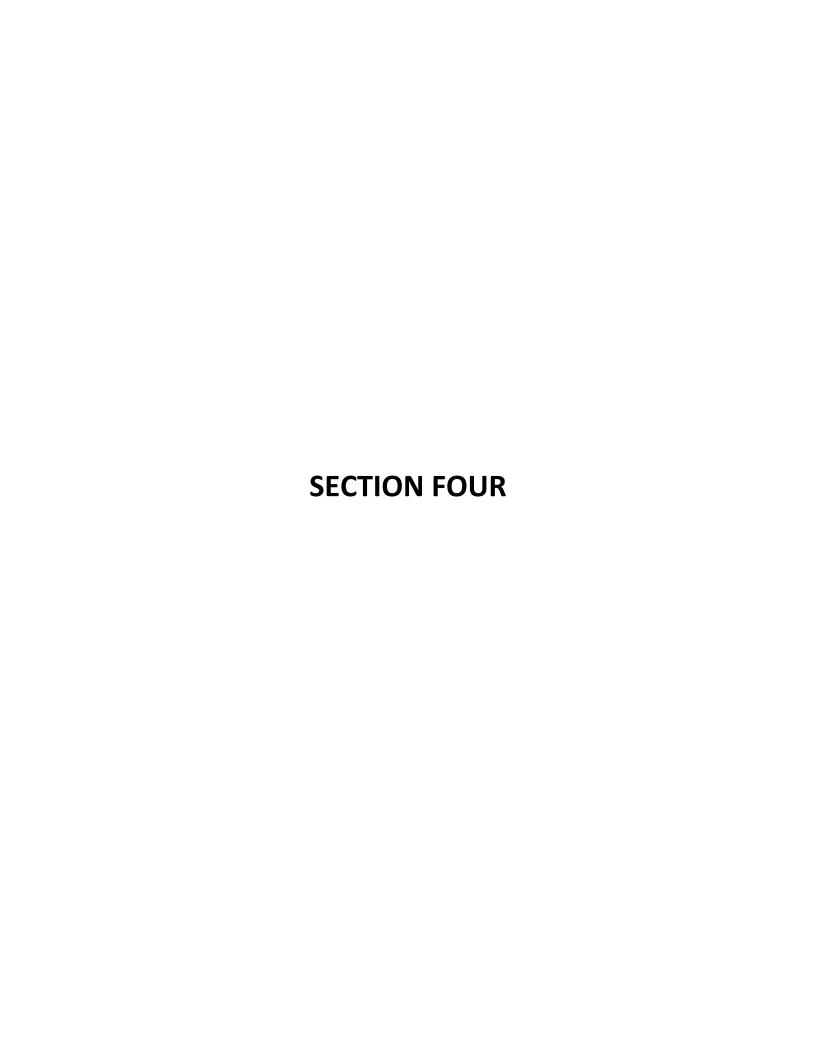
Goal:

To attain a more diverse workforce by gradually phasing out the underutilization of Women, Black/African-Americans, Hispanic/Latinos and Asians for all regions and all job categories.

Objective:

The Attorney General's Office has made and will continue to make a concerted effort to hire and promote Affirmative Action group members throughout the workforce, particularly in categories where underutilization exists. Throughout the year, management will work to address the underutilized categories through recruitment, hiring, and promotion decisions. In an effort to better address these goals, the Office's Director of Attorney Recruiting, Professional Development and Diversity continues efforts to promote recruitment of minorities to legal positions in the Attorney General's Office and the provision of training programs designed to retain staff members. We will monitor our progress through regular internal meetings and review of our EEO quarterly reports.

The Office's Director of Human Resources will oversee the assignment of responsibility and the ongoing efforts to achieve our goals. As EEO/AA Officers, Thor Inouye and Pamela Blackorby will actively monitor our progress and procedures.



ARTICLE 4 - HUMAN RESOURCES

4.1.1 GENERAL POLICY

It is the policy of the Office of the Attorney General to attract and retain highly qualified employees without regard to the applicant's and/or employee's "legally protected category or categories". For purposes of this Policy, the phrase "legally protected categories" includes but is not limited to: race; color; religion; sex; actual or perceived sexual orientation or sexual preference; gender, gender identity or expression; national origin; ancestry; age; marital status, disability; military status; unfavorable discharge from military service; order of protection status; genetic information; credit history or credit report; pregnancy, childbirth or medical conditions related to pregnancy and/or childbirth. The only exception is if required by law and/or in a manner consistent with the Office's affirmative action initiatives.

As a public employer, the Office of the Attorney General has a responsibility and desire to comply with the law and to help ensure that every employee has a productive working environment. It is the policy of this office to maintain a workplace that is free from bias, prejudice, and harassment; to increase minority and female representation; and to actively provide a reasonable accommodation to those individuals having a disability and/or a pregnancy related medical condition. This Policy applies to all phases of employment, including but not limited to: recruitment, testing, hiring, upgrading, promotion or demotion, transfer, layoff, termination, rates of pay, benefits, selection for training, and working conditions.

The implementation and maintenance of these policies and procedures will be the primary responsibility of the Office's Equal Employment Opportunity ("EEO") Officer (or designee). However, each and every member of the Office of the Attorney General, particularly all executive, managerial and supervisory staff, is directed to actively assist in the implementation, maintenance, and improvement of this program. Additionally, employees may file a complaint, including a confidential report of sexual harassment, with the Ethics Officer or Office of the Executive Inspector General for the Office of the Attorney General by calling 312-814-4646 or emailing ethics@ilag.gov. The Office encourages any employee who feels discriminated against or harassed to file a complaint pursuant to the procedure set forth below in this Policy.

Equal Employment Opportunity Officer

The EEO Officer is available to provide counseling to any applicant or employee who feels discriminated against or harassed on the basis of any legally protected category. The EEO Officer may be reached at 217-785-3844.

When complaints of discrimination or harassment are made, the EEO Officer will take prompt action to investigate the complaint allegations and remedy the matter if needed and as appropriate. An employee who files an internal complaint of harassment or discrimination through the EEO Officer or the Inspector General may also be able to file the complaint with the Illinois Department of Human Rights, the Equal Employment Opportunity Commission or any other appropriate government agency.

An employee may contact the Illinois Department of Human Rights (IDHR) at 555 W. Monroe Street, 7th Floor, Chicago, Illinois 60661, or 535 W. Jefferson Street, 1_{st} Floor, Springfield, IL 62702 about filing a formal complaint. The IDHR administers the State of Illinois Sexual Harassment and Discrimination Helpline: 1-877-236-7703 (Monday – Friday 8:30 to 5:00), website: www.illinois.gov/sexualharassment. The IDHR will investigate the complaint, and if it determines that there is sufficient evidence of harassment to proceed further, it will file a complaint with the Illinois Human Rights Commission (HRC), located at the same address on the fifth floor. If the IDHR does not complete its investigation within 365 days, an employee may file a complaint directly with the HRC between the 365th and the 395th day.

The Chicago District Office of the United States Equal Employment Opportunity Commission is located at 230 S Dearborn Street, Suite 1866 Chicago, IL 60604 and may be contacted at 1-800-669-4000.

The EEO Officer (or designee) is also involved in the development and administration of the Office's Affirmative Action Plan and advises the Attorney General and the office management of this plan.

4.1.1(a) NON-DISCRIMINATION AND ANTI-HARASSMENT POLICY

(a) Policy Statement

The Office of the Attorney General recognizes that a work environment free of harassment, discrimination and/or retaliation is a better and more comfortable working environment for employees. Failure to adhere to this Policy is a serious offense and may result in disciplinary action, if appropriate, or other corrective action including termination for even a first offense if deemed appropriate by the facts involved.

The Office of the Attorney General is committed to the maintenance of a work environment free of harassment and discrimination based on any legally protected category.

All forms of inappropriate or unwelcome conduct or statements, based on a protected category, that could tend to diminish the dignity of any employee in the office are strictly prohibited even if an incident or statement does not rise to the level of unlawful conduct. No person should be required to endure harassment or discrimination by supervisors or co-workers or work in a hostile environment as a condition of employment. This behavior is unacceptable in the workplace and in other work-related settings such as business trips, court appearances and business-related social events. The Office of the Attorney General is also committed to preventing the harassment and discrimination of persons receiving services from and working in collaboration with Office of the Attorney General employees.

Nothing in this Policy is intended to nor shall be construed to create a private right of action against the Office of the Attorney General or any of its employees. Furthermore, nothing herein is intended to affect the right of any person to make a charge of harassment or discrimination at the Illinois Department of Human Rights or the Equal Employment Opportunity Commission or any other state or federal agency with jurisdiction over such claims or to consult a private attorney.

This Policy, including revisions adopted from time to time, will be communicated to all employees and posted on the Office Intranet.

(b) Prohibited Conduct

- (1) **Discrimination**. For the purposes of this Policy, discrimination is defined as adverse treatment related to the terms, conditions or privileges of employment based on a legally protected category, rather than on the basis of job related merit and/or other lawful considerations, with respect to the terms, conditions, or privileges of employment.
- **(2) Harassment.** For the purposes of this Policy, harassment is defined as any unwelcome verbal or physical conduct based on any protected characteristic when:
 - **A.** The behavior substantially interferes with an individual's work performance or creates an intimidating, hostile, or offensive work environment; or

B. Submission to or rejection of this behavior is used or threatened to be used either explicitly or implicitly as a factor or condition in decisions affecting hiring, evaluation, promotion, or other aspects of an individual's employment.

Examples of harassing conduct based on protected characteristics include, but are not limited to:

- **A.** Offensive or degrading remarks, verbal abuse, or other hostile behavior such as insulting, teasing, mocking, degrading or ridiculing another person or group;
- **B.** Unwelcome or inappropriate physical contact, comments, questions, advances, jokes, epithets or demands; and
- **C.** Displays or electronic transmission of derogatory, demeaning or hostile material.
- (3) **Sexual Harassment.** For the purposes of this Policy, sexual harassment is defined as any unwelcome sexual advances or requests for sexual favors or any conduct of a sexual nature when:
 - **A.** Submission to such conduct is made either explicitly or implicitly a term or **condition of an individual's employment**;
 - **B.** Submission to or rejection of such conduct by an individual is used as the basis for employment decisions affecting such individual; or
 - C. Such conduct has the purpose or effect of substantially interfering with an individual's work performance or creating an intimidating, hostile or offensive working environment

Examples of sexual harassing conduct include, but are not limited to:

- **A. Verbal**: Sexually suggestive or offensive remarks or innuendos, insults, rumor or jokes about sex, anatomy or gender-specific traits; subtle or direct propositions or pressure for sexual favors, unwelcome flirting, threats, repeated requests for dates; or statements about other employees, even outside of their presence, of a sexual nature;
- **B. Non-Verbal:** Sexually suggestive or insulting sounds (whistling), leering, obscene gestures, sexually suggestive bodily gestures, "catcalls", "smacking" or "kissing" noises, sexually suggestive or offensive memos or messages;
- **C. Visual:** Sexually suggestive pictures, posters, signs, pin-ups or slogans of a sexual nature; and.
- **D. Physical**: Touching, unwelcome hugging or kissing, pinching, rubbing the body, coerced sexual intercourse, or actual assault.

4.1.1(b) EQUAL EMPLOYMENT OPPORTUNITY COMPLAINT AND INVESTIGATION PROCEDURE

(a) Purpose. In accordance with the statement of Policy outlined above, this Office affirms and restates its commitment to providing a comfortable working environment for all employees at all times. Toward this end, we maintain a policy of equal employment opportunity through the implementation of the EEO Complaint Investigation Procedure. It is the expectation of the Office that the establishment of this procedure shall provide an avenue of redress to resolve discrimination and harassment complaints promptly and appropriately.

This procedure is meant to create guidelines for the mediation, investigation and/or resolution of harassment and discrimination complaints and for the subsequent discipline, as appropriate, of those employees or other individuals found to have engaged in a violation of the Office's Non-Discrimination and Anti-Harassment Policy. Nothing in this Policy is to be construed as to limit or impair the Office of the Attorney General from taking immediate disciplinary action, or other necessary means, in order to remedy circumstances which may be inappropriate or unprofessional and/or which may pose a threat to the health, safety and welfare of its employees.

(b) Reporting.

- (1) Employees. Any employee who feels subjected to harassment or discrimination and/or who has knowledge of harassment or discrimination is encouraged to promptly report such conduct to any supervisor or member of management, the EEO Officer or the Inspector General. The following procedures relate to reports made to the EEO Officer.
 - **A.** If a co-worker reports that a fellow employee is being harassed or discriminated against, the employee, after a conversation with either the EEO Officer or the supervisor, may choose not to file a complaint. However, in some cases, further action by the EEO Officer may still be appropriate.
 - **B.** In some situations, individuals who are experiencing unwelcome behavior may feel it is appropriate to approach the offending individual and let him or her know that their conduct is offensive, contrary to the Office's policies and must stop. However, the Office does not require or expect complainants to confront the alleged wrongdoer prior to reporting prohibited conduct.
 - **C.** Employees are permitted to submit a confidential report of harassment. When doing so, employees are encouraged to provide as much information as possible about the allegations so that the Office of the Attorney General can effectively investigate and remedy, as appropriate, any Policy violation or violations.
- **(2) Supervisors.** Any supervisor who is aware of harassing or discriminatory conduct by another employee, whether or not anyone has complained about such conduct, is required to:
 - **A.** Inform the employee who is experiencing harassing or discriminatory conduct of the right to file a complaint utilizing the procedure in this Policy; direct the employee to this Policy;
 - **B.** Document the allegation with an email to the EEO Officer or on the Harassment and/or Discrimination Complaint Form provided by Human Resources and located on OAG Intranet; and
 - **C.** Promptly submit the form(s) to the EEO Officer and seek guidance as to further actions (e.g., granting appropriate interim relief while the allegations are investigated).

Any supervisor who fails to follow this Policy may be subject to discipline.

(c) Information and Consultation. Any employee who feels uncomfortable about the behavior of another employee, but is not sure if harassment or discrimination has occurred, may meet with the EEO Officer for

discussion purposes. Employees are encouraged to contact the EEO Officer to discuss any questionable conduct that is causing them to be uncomfortable.

- (d) Confidentiality. All complaints and investigations shall be handled, to the extent possible, in a manner that will protect the privacy interests of those involved. Confidentiality shall be maintained throughout the investigatory process to the extent practical and appropriate under the circumstances.
- **(e) Investigation.** All allegations and complaints of harassment, discrimination or any other Policy violation will be promptly and thoroughly investigated by the EEO Officer or designee.

The investigation process is strictly internal to the OAG. Any employee represented by a union retains his or her right to have union representation during the investigation process.

- (1) Findings. The EEO Officer shall prepare a written report of his or her findings upon completion of the investigation.
 - **A.** If, after an analysis of the merits of the complaint, there is a lack of substantial evidence that harassment, discrimination or any other Policy violation occurred, the complainant shall be notified in writing of the findings and this outcome of the investigation.
 - B. If, however, at the conclusion of the investigation, there exists reasonable cause to believe that harassment, discrimination or any other Policy violation may have occurred, the EEO Officer shall submit a written notice to the Chief of Staff or designee with the findings and recommendations to address and resolve the complaint.
- (2) Discipline and Sanctions. When an investigation concludes that a Policy violation has occurred, the Office will take prompt and appropriate remedial action, including disciplinary action. The Office has the right to apply any discipline to deal with Policy violations. Discipline for a Policy violation need not be progressive. Based on the specific facts involved, even a first offense may warrant termination of employment.
- (f) Retaliation. Retaliation against any person for having made a complaint or reporting a Policy violation, or participating or aiding in an investigation of any Policy violation, is strictly prohibited. Any person who believes that he or she has been subjected to retaliation should bring the retaliatory conduct to the attention of an appropriate supervisor or member of management, the EEO Officer or the Inspector General. Retaliation is a serious violation of this Policy and is subject to appropriate disciplinary or corrective action. Further, under the Illinois Human Rights Act (775 ILCS 5/6), the Illinois Whistleblower Act (740 ILCS 174/5), and the State Employee Ethics Act (5 ILCS 430) it is a crime to retaliate, or to conspire to retaliate, against an employee because the employee has opposed an action that the employee reasonably believes to be unlawful discrimination or harassment or because the employee has participated in an investigation of harassment or discrimination. An employee who knowingly makes a false report of harassment will be subject to discipline.

4.1.1(c) TRANSGENDER AND GENDER NON-CONFORMING EMPLOYEE POLICY

(a) Purpose. The Office of the Illinois Attorney General reaffirms its commitment to treating all employees, including those who identify as transgender or gender non-conforming, with dignity and respect. While this policy sets forth general guidelines for addressing the needs of transgender and gender non-conforming employees, it does not anticipate every situation that may arise. In all cases, the goal is to ensure the safety, comfort, and development of transgender and gender nonconforming employees in an inclusive and supportive work environment that is free from bias, prejudice, and harassment.

For the purposes of this policy, transgender is used as an umbrella term referring to a person whose gender identity and/or gender presentation does not conform to the social expectations for the sex they were assigned at birth. Similarly, gender non-conforming is used in a broad manner to refer to individuals who do not behave in a way that conforms to the traditional expectations of their gender.

- **(b)** Confidentiality and Privacy. Transgender and gender non-conforming employees have the right to openly discuss their gender identity or expression, or to keep that information private. Personal information shall only be disclosed on a need-to-know basis, and only with the consent of the individual employee.
- **(c) Names and Pronouns**. All employees shall be referred to by the name and pronoun that corresponds with their gender identity.
- (d) Records and Work Related Documents. Employees may request that personnel records, such as email, phone directories, office identification card, name plates, etc., be changed to reflect the employee's preferred name and gender. Certain types of records, like payroll and insurance documents, may require a legal name change.
- (e) Personal Attire and Grooming. Employees are expected to present a professional business-like image at all times. The Office of the Illinois Attorney General does not restrict employees' clothing or appearance on the basis of gender. All employees have the right to comply with Section 4.1.10(a)(4)(i) in a manner that is consistent with their gender identity.
- (f) Restroom Accessibility. Employees shall be allowed access to restroom facilities that correspond with the employee's gender identity and presentation, regardless of their assigned sex at birth. Employees who are undergoing a gender transition shall not be asked to undergo, or provide proof of, any particular medical procedure to use gender-specific restroom facilities.
- (g) Workplace Transition Plan. An employee who intends to undergo a gender transition is encouraged to notify a supervisor, Human Resources representative, or the EEO Officer to develop a transition plan that addresses the individual employee's needs and ensures a successful workplace transition. A transition plan can address topics such as changes to personnel records, scheduling time off for medical treatments, anti-discrimination and harassment policies, and any other issue impacting the workplace.




Office of the Attorney General Discrimination Complaint Form

Please type or print. Return completed form to: EEO Officer, Office of the Attorney General, Human Resources Bureau, 500 S. Second Street, Springfield, IL 62706.

Complainant:	Job Title:
Division:	Office Phone Number:
Specific Basis of Discrimination:	
☐ Age ☐ Color ☐ Disability ☐ National Origin ☐ Race	Religion Sex
Sexual Orientation Other:	
Date of Alleged Discrimination:	
Specific Area of Discriminatory Practice:	
Compensation Discharge Interview Lay Off	Promotion Selection
☐ Training ☐ Transfer ☐ Other:	
Name and Title of Person(s) Charged with Discriminatory Practice:	
Name: Title	
Name: Title	
Specific Way(s) in Which the Above Person(s) is Alleged to Have Discriminated:	
Specific way(s) in which the Above Person(s) is Alleged to have discriminated.	
Have You Filed a Charge With:	
	ent Opportunity Commission?
	ent Opportunity Commission?
(State) Department of Human Rights? (Federal) Equal Employment	
(State) Department of Human Rights? (Federal) Equal Employment	ent Opportunity Commission? Date Filed:
(State) Department of Human Rights? (Federal) Equal Employment (Federal) Eq	

cc: Personnel File

Rev.: 10/06



Labor Force Analysis for People with Disabilities

Agency:	Office of the Attorney General		
Fiscal Year:	2023		
Total Employee	es:	779	
Percent of Peo Disabilities in II Force:	•	5.10%	
Labor Force No	umber:	39	
Number of Employees in A		13	
Underutilization	n or Parity:	26	

DHR 34-AAP (Rev. June 2013)

NUMERICAL GOALS FOR PEOPLE WITH DISABILITIES

Area to be Addressed:

The external workforce analysis indicates that the Office of the Attorney General is underutilized by 26 people with disabilities.

Goal:

It is the goal of this Office to achieve as diverse a workforce as possible and to use all efforts to reduce and eventually eliminate any underutilization, including the underutilization in our workforce of people with disabilities.

Objective:

The Office will increase targeted recruiting and outreach activities to make every effort to hire 5 individuals with disabilities during this upcoming fiscal year.

The EEO/AA Officers will enhance the current list of agencies and organizations receiving our job announcements, and the Human Resources staff will forward a copy of the job announcements to this list of agencies and organizations. The EEO/AA Officers also will perform mid-year evaluations of listings and recruitment efforts.

The Office's Director of Human Resources will assign and oversee responsibility for the efforts in both Chicago and Springfield. The target date will be on-going and the Director of Human Resources will monitor this process.

REASONABLE ACCOMMODATION POLICY

In compliance with the U.S. Americans with Disabilities Act (ADA) of 1990, as amended by the Americans with Disabilities Act Amendments Act (ADAAA) of 2008, and the Illinois Human Rights Act, it is the policy of the OAG to reasonably accommodate the known physical or mental conditions of otherwise qualified applicants and employees with disabilities. The OAG recognizes the right of a qualified applicant or employee with a disability to request a reasonable accommodation to ensure equal opportunity in the application process; to enable him or her to perform essential functions of a job; and/or to enable him or her to enjoy equal benefits and privileges of employment.

It is the responsibility of the OAG to provide a reasonable accommodation to qualified applicants and employees with disabilities, when such reasonable accommodation does not pose an undue hardship to the operation of the agency's business.

The OAG Equal Employment Opportunity Officer and/or the Americans with Disabilities Act Coordinator can provide further information about the agency's policy in this area.

K 121	
	9/1/2022
Chief Executive Officer	Date

AFFIRMATIVE ACTION FOR INDIVIDUALS WITH DISABILITIES

The Office of the Illinois Attorney General hereby adopts this Plan for Affirmative Action to provide equal employment opportunity and equal service access to qualified individuals with disabilities.

For the purpose of this Plan, an individual with a disability has been defined by the Rehabilitation Act of 1973, Section 504, as any individual who 1) has a physical or mental impairment which substantially limits one or more major life activities, 2) has a record of such impairment, or 3) is regarded as having such an impairment, as described in the Americans with Disabilities Act of 1990.

Additionally, a disability, as defined by the Illinois Human Rights Act, means a determinable physical or mental characteristic of a person, the history of such a characteristic, or the perception of such a characteristic by the person complained against, which may result from disease, injury, congenital condition of birth or functional disorder.

The Attorney General's Office will implement the Plan in those areas of the Office's employment policies and procedures relating to recruitment, the application process, physical accessibility, and reasonable accommodation for individuals with disabilities.

The Director of Human Resources serves as the ADA Coordinator for the Attorney General's Office at 500 South Second Street, Springfield, IL 62706 - Phone: (217) 782-3337, or (217) 785-2771 (TTY).

I. **Number of Employees with Disabilities**

Number of Employees with Disabilities:	13
Total Number of Employees:	779
Percentage of Employees with Disabilities:	1.7

The following criteria have been established for implementing affirmative action in these areas:

II. <u>Recruitment Procedures</u>

- a) In any solicitation for job applications, a statement will be included to indicate the OAG's policy of non-discrimination on the basis of disability consistent with Section 504 of the Rehabilitation Act of 1973 and the Americans with Disabilities Act of 1990. All job announcements should be in writing, and should say at the bottom:
 - "EEO/Affirmative Action Employer. Minorities, women and people with disabilities are encouraged to apply. Reasonable Accommodations Upon Request."
- b) In addition to other solicitations for job applications, vacancies will be announced through the development of continuing recruitment relationships with those schools, other educational institutions, and rehabilitation service agencies involved in the education and placement of individuals with disabilities.
 - All jobs should be announced through the Department of Human Services, Office of Rehabilitation Services and sent to agencies that serve people with disabilities.
- c) The EEO/AA Officer will monitor the recruitment efforts described above to ensure that consistent efforts are made to reach applicants with disabilities.

III. Application Process

The process by which applicants are selected, screened, and tested will contain only those standards that are job related, thereby eliminating any criteria that may unfairly discriminate against individuals with disabilities.

a) Employment Criteria

Any selection criterion that screens out applicants with disabilities will not be used by this Office, unless such criteria can be shown to be clearly job related for the vacancy in question. Under the Americans with Disabilities Act, all forms or employment complaints are covered by the Reasonable Accommodations policy of this Office.

Prior to posting and circulation, job vacancies will be reviewed to identify the essential and incidental job duties. If the qualifications needed to perform the essential duties of a particular position are found to screen out applicants with disabilities, the qualifications will either be modified or eliminated, unless such qualifications can be shown to be clearly job related and consistent with safe job performance.

b) <u>Pre-employment Inquiries</u>

Those inquires made prior to employment, whether during an interview or on an application form, will not include reference to the existence, nature, or severity of a disability. All personnel conducting interviews will be advised of those standards for pre-employment inquiries.

Pre-employment inquiries made for the purpose of affirmative action will be identified as such. It will be made clear to all applicants that a response to these inquiries is voluntary and that the failure to answer such inquiries will not adversely affect the applicant. Such information collected for the purposes of affirmative action will be separately maintained and treated with confidentiality.

c) <u>Testing</u>

Only those tests that accurately predict an applicant's ability to perform the essential functions of a job will be used. Questions measuring non-related abilities and those questions dealing with incidental job functions will be eliminated from the tests administered by this Office if they tend to screen out individuals with disabilities.

All testing criteria that tend to screen out applicants with disabilities will be eliminated, unless such criteria can be shown to be job-related, and alternate testing criteria that do not screen out people with disabilities are not available.

Alternate means of testing will be made available upon request to ensure non-discrimination against individuals with disabilities, particularly those individuals who have disabilities impairing sensory, manual or speaking skills.

IV. Reasonable Accommodations

Standards have been promulgated to ensure reasonable accommodations for the known physical or mental limitations of an otherwise qualified individual with a disability, unless such accommodations can be shown to cause undue hardship on the operation of this Office. All personnel conducting interviews and making decisions on promotions will be advised of this policy. Additionally, this policy will be distributed to all employees and is available on the agency Intranet.

The reasonable accommodation policy has recently been updated. A copy of the policy is attached.

The ADA Coordinator and Director of Human Resources will monitor this Office's implementation of its policy for reasonable accommodations to ensure consistency in the award of accommodations. An applicant or employee's requests for accommodation must be submitted in writing. The Office's refusal to award an accommodation must be supported by data evidencing the undue hardship such accommodation would pose. Examples of accommodations are job restructuring, modified work schedules, or the acquisition or modification of equipment or devices. Readers, interpreters, or other similar accommodations may also be provided.

V. Physical Accessibility for Employment

All locations of the Attorney General's Office must be accessible regardless of whether the Office currently employs a person with a disability at each location. Access to a TTY for people who are deaf, hard of hearing or for those with speech impairments will be vigorously sought. Currently, the Office has a TTY line in Chicago, Springfield and Carbondale. The Attorney General's Offices in Chicago and in Springfield follow the emergency procedures established by the Department of Central Management Services. Emergency wardens have been instructed on the procedures for assisting personnel with disabilities during an emergency.

VI. Access for Provision of Services

The Attorney General's Office will ensure that all offices are physically accessible to encourage people with disabilities to utilize our services.

All offices, when viewed in their entirety, currently have access to a telecommunications device for the Deaf (TTY).

All offices currently have access to agencies who can provide qualified sign language interpreters. When deaf persons who speak in sign language come in for appointments, the OAG will arrange for an interpreter to be present.

VII. Evacuation Procedures

Emergency Action Plans are in place for all Attorney General facilities. In the event of an evacuation, staging areas are designated at each facility for disabled individuals.

VIII. ADA Grievance Procedure

ADA grievance procedures and forms are available on the Office of the Attorney General Intranet.

4.1.1 (D) REASONABLE ACCOMMODATION POLICY

(a) Introduction. State and federal law prohibits discrimination against a qualified individual with a disability. Further, the Illinois Human Rights Act prohibits discrimination against a pregnant individual who is temporarily limited in their abilities to perform their work functions because of pregnancy, childbirth, or conditions related to pregnancy or childbirth. Discrimination is prohibited in regards to job application procedures; the hiring, advancement, or discharge of employees; employee compensation; job training; and other terms, conditions, and privileges of employment. An employer must make reasonable accommodations to the known physical or mental limitations of an otherwise qualified individual with a disability or for someone who is temporarily limited in their abilities to perform their work functions because of pregnancy, childbirth, or conditions related to pregnancy or childbirth. This protection covers applicants, unpaid interns and employees, unless such covered entity has demonstrated that the accommodation would impose an undue hardship on the operation of the business of such covered entity. An individual who needs a reasonable accommodation is responsible for initiating the request for reasonable accommodation, if such individual believes such accommodation is required to enable them to perform the functions of their position.

The policy and procedures set forth herein are also intended to meet the requirements of the Americans With Disabilities Act of 1990 (ADA) (42 U.S.C. 12101 et.seq.), the ADA Amendments Act of 2008, (ADAAA) (P.L. 110-325, § 2, Sept. 25, 2008, 122 Stat. 3553), the EEOC Regulations to Implement the Equal Employment Provisions of the ADA, (EEOC Regulations) (29 C.F.R. §1630.1 et.seq.), the Illinois Human Rights Act (IHRA) (775 ILCS 5/1-101 et seq.), and Section 504 of the Rehabilitation Act of 1973 (29 U.S.C. 794).

- (b) **Policy.** In accordance with laws and regulations, it is the policy of the Office of the Attorney General:
 - to inform the employees, interns and applicants about the Office of the Attorney General's reasonable accommodation policy and their right to reasonable accommodation; and
 - (2) to provide such reasonable accommodation in the most cost-effective manner available unless it would impose an undue hardship on the Office.
 - This policy is intended to comply with the applicable laws and is not intended to create any legal or contractual rights or obligations. For the purposes of this policy, the term "employee" shall include "applicant," "prospective employee" and "intern".
- (c) **Reasonable Accommodation.** "Reasonable accommodation" means making modifications or adjustments to a job application process and the work environment that enables qualified applicants or employees to be considered for a position, to

perform the essential functions of a position, and to enjoy the equal benefits and privileges of employment.

- (1) Reasonable accommodation may include, but is not limited to:
 - A. making existing facilities used by employees readily accessible to and useable by individuals with disabilities or by an individual who is temporarily limited in their abilities to perform their work functions because of pregnancy, childbirth, or conditions related to pregnancy or childbirth;
 - B. job restructuring; part-time or modified work schedules; reassignment of equipment or devices; appropriate adjustment or modification of examinations, training materials or policies; interpreters; and other similar accommodations for individuals with disabilities or by an individual who is temporarily limited in their abilities to perform their work functions because of pregnancy, childbirth, or conditions related to pregnancy or childbirth.
- (2) The determination of what accommodation is appropriate in a particular situation will be made on a case-by-case basis and involve the employer and employee engaging in an interactive process (dialogue) whereby potential accommodations that would overcome existing limitations are explored. An individual with a disability should request a reasonable accommodation when he or she knows that there is a workplace barrier that is preventing him or her, due to disability, from effectively competing for a position, performing a job, or gaining equal access to a benefit of employment. The interactive process may be ongoing and continue as accommodation needs and options change for an employee.

NOTE: The ADA permits employers to choose the accommodation which is lowest in cost if such accommodation provides a similar result compared to a more costly accommodation.

- (3) Reasonable accommodations may be categorized in the following manner:
 - A. restructuring modifications, which include, but are not limited to: job restructuring by removal of non-essential tasks, job modifications, rearrangement of office furniture, removal of desk drawers, flexible time to allow for transportation and/or medical schedules, architectural modifications, providing a private (non-bathroom space) for expressing breast milk and breastfeeding, more frequent or longer bathroom breaks, breaks for increased water intake, and breaks for periodic rest, etc.;
 - B. technological accommodations and assistive devices, which include, but are not limited to: dictating machines, voice-activated equipment, push button telephones, Telecommunication Device for the Deaf (TDDs), hand controls for dictating devices,

speaker-phones, screen readers, magnifying or amplifying software, telephone amplifiers, typewriters, Braille typewriters, orthopedic desk chairs, and other adaptive office furniture, looping systems, etc. Some types of accommodations need not be provided on an individual basis if available at the work site and if use by two or more individuals will not impede job performance; and

- C. assistive accommodations, which include, but are not limited to: the utilization of additional persons such as readers, drivers, interpreters, and personal care attendants who specifically assist an individual in performing the essential duties of the job.
- (d) **Undue Hardship.** "Undue hardship" means significant difficulty or expense in, or resulting from, the provision or the accommodation. It refers to any accommodation that would be unduly costly, extensive, substantial, or disruptive, or that would fundamentally alter the nature or operation of the business of the office.

Whether an accommodation will impose an undue hardship must be analyzed on a caseby-case basis. Factors to be considered in determining whether an accommodation would impose an undue hardship on the Office of the Attorney General may include, but are not limited to:

- (1) the nature and net cost of the accommodation needed;
- (2) the overall appropriations of the facility or facilities involved in the provision of the reasonable accommodation, the number of persons employed at such facility and the effect on expenses and resources;
- (3) the overall appropriation of the Office of the Attorney General with respect to the number of employees and the number, type, and location of its facilities;
- (4) the type of operation or operations of the Office of the Attorney General, including the composition, structure and functions of the workforce, and the geographic separateness and administrative or fiscal relationship of the facility or facilities in question to the Office of the Attorney General; and
- (5) the impact of the accommodation upon the operation of the facility, including the impact on the ability of other employees to be able to perform their duties and the impact of the facility's ability to conduct business.

A requested accommodation may be denied if it is unduly disruptive to other employees or to the functioning of the business of the office. To demonstrate that the accommodation would be unduly disruptive, the disruption must result from the provision of the accommodation, not from the fears or prejudices of

other employees toward the individual's disability. The terms of a collective bargaining agreement may be relevant.

(e) Procedures for Processing Requests for Reasonable Accommodations.

- (1) An employee may initiate a request for a determination of a reasonable accommodation by completing the Accommodation Request Form or by contacting the ADA Coordinator directly at 217-785-3844. The Accommodation Request Form may be obtained from Human Resources, the ADA Coordinator or on the office intranet. The employee is responsible for adequately responding to all questions applicable on the form. Once completed, the form shall be transmitted by the employee to the ADA Coordinator, with a copy given to their immediate supervisor. The employee should retain a copy of all related information.
 - A. A person with a disability or a person who is temporarily limited in their abilities to perform their work functions because of pregnancy, childbirth, or conditions related to pregnancy or childbirth may be qualified for a job in question if the person satisfies the requisite skills, experience, education and other job-related requirements of the employment position, and with or without reasonable accommodation can perform the essential functions of the job.
 - B. Essential job functions vary with the individual's job description and would include those physical, mental and inter-personal activities necessary to achieve the anticipated job performance effectively.
 - C. A determination as to a reasonable accommodation for one person will not be treated as a precedent for another person.
 - D. If additional information regarding the accommodation request becomes available to the employee, the employee should immediately submit it in writing to the ADA Coordinator.
 - E. Technical assistance in completing the Accommodation Request Form is available to the employee from the Chief of the Disability Rights Bureau or the ADA Coordinator upon request.
- (2) Once the Accommodation Request Form is received, the ADA Coordinator shall review the Form for completeness and, in consultation with the employee's immediate supervisor and the Director of Human Resources if necessary, determine whether medical documentation is needed to either establish the presence of a disability or to determine an appropriate accommodation. The employee may be asked to complete a medical release form if the Office has additional questions regarding their request for accommodation. If further information is required to make a recommendation (i.e., a doctor's explanation), the employee shall be given

- 30 days to provide such additional information to the ADA coordinator. When necessary, the employee may be asked to provide documentation to address these issues.
- (3) Unless the appropriate reasonable accommodation is easily identified from the information provided on the Accommodation Request Form along with any additional medical documentation, if necessary, the ADA Coordinator and employee will engage in the interactive process to identify the proposed accommodation, considering the following factors:
 - A. analyze the particular job involved and determine its purpose and essential functions;
 - ascertain the precise job-related limitations imposed by the individual's disability and how those limitations could be overcome with a reasonable accommodation;
 - identify potential accommodations and assess the effectiveness each would have in enabling the individual to perform the essential functions of the position; and
 - D. consider the preference of the individual to be accommodated and select for implementation the accommodation that is most appropriate and feasible for both the employee and the offices of the Attorney General.
- (4) the ADA Coordinator, in consultation if needed with the employee's supervisor(s) and relevant office staff needed to provide the accommodation, shall consider the request based on the following criteria:
 - A. the relationship between the accommodation and essential job functions;
 - B. necessity;
 - C. cost effectiveness;
 - D. undue hardship; and
 - E. compatibility with existing equipment (where applicable).
- (5) the ADA Coordinator shall make a recommendation regarding the employee's request within five (5) working days of receipt of a completed request, and will then send the request and recommendations to the Chief of Staff or his or her designee.
- (6) The Chief of Staff or his or her designee will make a final decision on the accommodation request within ten days of receipt of all necessary documentation from the employee. A copy of the Chief of Staff's decision will be sent to the employee by the ADA Coordinator within five working days of the ADA Coordinator's receipt of the decision. A copy of the Chief of Staff's decision will also be returned by

- the ADA Coordinator to the employee's immediate supervisor, who will coordinate implementing the approved request with appropriate staff. Implementation of any approved accommodation should occur as soon as possible.
- (7) The time limits provided for in this section may be extended in up to ten day increments, as needed, with written notice provided to the employee of the need for an extension, if circumstances warrant (e.g., absence of a person needed to make the determination, additional information or research required, etc.).
- (F) **Reconsideration.** If the employee wishes to ask the Chief of Staff or his or her designee to reconsider a decision on a reasonable accommodation request, the request for reconsideration shall be addressed to the Deputy Chief of Staff, Administration within ten working days of notification of the decision. The request shall include the reasons for the reconsideration and, if appropriate, an alternative suggestion for a reasonable accommodation. A decision on the request for reconsideration shall be made and the employee notified of the administrative action within ten working days of receipt of the request. The Chief of Staff's decision on this request for reconsideration shall constitute the final internal action by the Office on the accommodation request.
 - (1) An employee who has been denied accommodation has the right to file a complaint at the state level with the Illinois Department of Human Rights within 300 days of the denial of the request. An employee may also have the right to file a complaint with the U.S. Equal Employment Opportunity Commission (EEOC) within 300 days, or any other appropriate governmental agency pursuant to the applicable time frame.

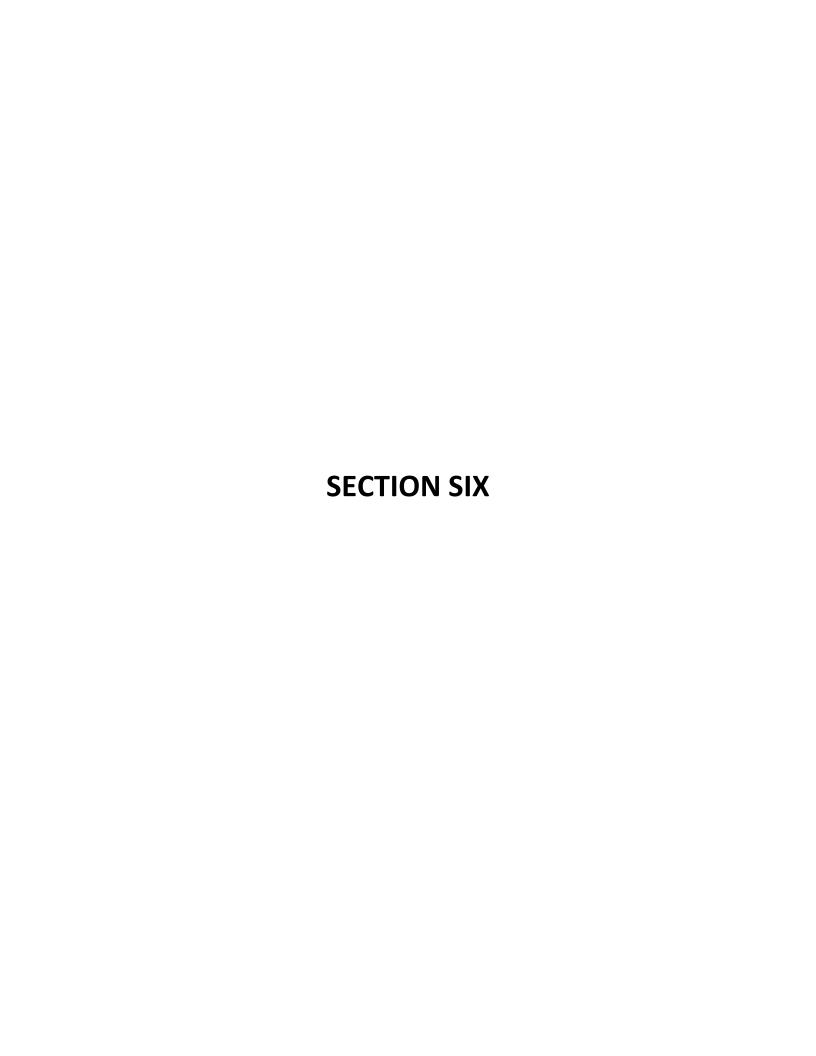
EXHIBIT 4B



Office of the Attorney General ACCOMMODATION REQUEST FORM

Name:	Title:		
Bureau/Division:	Phone Number:		
A. Questions to clarify accommodation requested.			
What specific accommodation are you requesting?			
If you are not sure what accommodation is needed, do suggestions about what options we can explore?	you have any	Yes	No 🗌
If yes, please explain.			
Is your accommodation request time sensitive?		Yes	No 🗌
If yes, please explain.			
B. Questions to document the reason for accommo	odation request.		
What, if any, job function are you having difficulty perfo	orming?		
What, if any, employment benefit are you having difficult	ulty accessing?		
What limitation is interfering with your ability to perform	n your job or access an	employment ber	nefit?
Have you had any accommodations in the past for this	same limitation?	Yes	No 🗌
If yes, what were they and how effective were they?			
If you are requesting a specific accommodation, how v	vill that accommodation	assist you?	
C. Other.			
Please attach any additional information that might be	useful in processing yo	ur accommodati	on request.
Signature		Date	
Return this form to the ADA Coordinator and provide a copy to complete this form, please call Hu			ons on how to

SaveDate: 7/31/2018 9:30 AM



APPLICABLE EEO LAWS

CIVIL RIGHTS ACT OF 1964, as amended

<u>Title VI</u> prohibits discrimination on grounds of race, color, or national origin in federally assisted programs

<u>Title VII</u> prohibits discrimination on the grounds of race, color, religion, sex or national origin by employers or unions with 15 or more employees. The designation employer includes the government of the United States, corporations wholly owned by the United States, and state or political subdivisions thereof.

EQUAL EMPLOYMENT OPPORTUNITY ACT OF 1972

This is an amendment to the Civil Rights Act of 1964, which adds sex and religion to the Title VII portion and extends Equal Employment Opportunity (EEO) to state, local and municipal organizations, all employment agencies (private and public) and to labor organizations. This Act empowers EEOC to bring civil action against any organization, which is alleged to be practicing discrimination. The Act also gives the right to an individual to take a complaint directly to a court of law.

PREGNANCY DISCRIMINATION ACT

This law amended Title VII to make it illegal to discriminate against a woman because of pregnancy, childbirth, or a medical condition related to pregnancy or childbirth. The law also makes it illegal to retaliate against a person because the person complained about discrimination, filed a charge of discrimination, or participated in an employment discrimination investigation or lawsuit.

CIVIL RIGHTS ACT OF 1991

The Civil Rights Act of 1991 expands the protections afforded individuals under the Civil Rights Act of 1964. It provides for damages for intentional discrimination and unlawful harassment in the workplace and codifies the concepts of "business necessity" and "job related" as enunciated in various Supreme Court decisions. Additionally, it confirms statutory authority and provides guidelines for disparate impact suits under Title VII of the Civil Rights Act of 1964 and in response to recent Supreme Court decisions, expands the scope of relevant civil rights statutes.

AGE DISCRIMINATION IN EMPLOYMENT ACT OF 1967

This Act prohibits arbitrary discrimination against persons 40 years of age or older.

REHABILITATION ACT OF 1973

This Act sets the standards for promoting, expanding, and assisting in employment opportunities for the handicapped in all programs or activities receiving Federal financial assistance. Sections 503 and 504 provide for the prohibition of discrimination against qualified handicapped individuals. The Office of Federal Contract Compliance Programs (OFCCP), U. S. Department of Labor, enforces section 503. Section 504 is enforced by the agency providing the federal funds in question.

EQUAL PAY ACT OF 1963

This Act provides that an employer may not discriminate on the basis of sex by paying employees different wages for doing equal work on jobs requiring equal skill, effort, and responsibility, and which are performed under similar working conditions in the same establishment. The U. S. Equal Employment Opportunity Commission (EEOC) enforces this Act.

AMERICANS WITH DISABILITIES ACT OF 1990, AS AMENDED BY THE AMERICANS WITH DISABILITIES AMENDENTS ACT OF 2008

Congress enacted the Americans with Disabilities Act of 1990 ("the ADA") to eliminate discrimination against individuals with disabilities in the areas of employment, public accommodations, education, transportation, communication, recreation, institutionalization, health services, voting, and access to public service. Title I of the ADA prohibits discrimination in employment against individuals with disabilities and establishes the standards governing an employer's affirmative duty to accommodate an individual with a disability. Title II of the ADA prohibits discrimination against individuals with disabilities by state and local governments. The ADA Amendments Act of 2008 broadens the coverage of "disability" and thereby brings more individuals under the protection of the law. EEOC issued regulations under this Act.

FAMILY MEDICAL LEAVE ACT of 1993

This act requires employers to provide up to 12 weeks of unpaid job-protected leave to "eligible" employees for certain family and medical reasons. Employees are eligible if they have worked for a covered employer for at least one year, and for 1,250 hours during the year preceding the start of the leave, and be employed at a worksite where the employer employs at least 50 employees within a 75-mile radius. The U. S. Department of Labor's Wage and Hour Division is authorized to investigate and resolve complaints of violations.

Unpaid leave must be granted for any of the following reasons:

- To care for the employee's child after birth, or placement for adoption or foster care;
- To care for the employee's spouse, son or daughter, or parent, who has a serious health condition; or

• For a serious health condition that makes the employee unable to perform the employee's job.

Section 585(a) of the National Defense Authorization Act (NDAA) amended the FMLA to provide eligible employees working for covered employers two important leave rights related to military service:

- Qualifying Reason for Leave. Eligible employees are entitled to up to 12 weeks
 of leave because of "any qualifying exigency" arising out of the fact that the
 spouse, son, daughter, or parent of the employee is on active duty, or has been
 notified of an impending call to active duty status, in support of a contingency
 operation.
- Leave Entitlement. An eligible employee who is the spouse, son, daughter, parent, or next of kin of a covered service member who is recovering from a serious illness or injury sustained in the line of duty on active duty is entitled to up to 26 weeks of leave in a single 12-month period to care for the service member. This military caregiver leave is available during "a single 12-month period" during which an eligible employee is entitled to a combined total of 26 weeks of all types of FMLA leave.

UNIFORMED SERVICES EMPLOYMENT AND REEMPLOYMENT RIGHTS ACT (USERRA)

USERRA protects the job rights of individuals who voluntarily or involuntarily leave employment positions to undertake military service. USERRA also prohibits employers from discriminating against past and present members of the uniformed services, and applicants to the uniformed services. The U. S. Department of Labor, Veterans Employment and Training Service (VETS) is authorized to investigate and resolve complaints of USERRA violations.

GENETIC INFORMATION NONDISCRIMINATION ACT OF 2008

This law makes it illegal to discriminate against employees or applicants because of genetic information. Genetic information includes information about an individual's genetic tests and the genetic tests of an individual's family members, as well as information about any disease, disorder or condition of an individual's family members (i.e. an individual's family medical history). The law also makes it illegal to retaliate against a person because the person complained about discrimination, filed a charge of discrimination, or participated in an employment discrimination investigation or lawsuit.



HIRING MONITOR Name of Agency: Candidate's Name: City / County: Position Number: IDHR Region / (Facility): EEO Job Category: Bid Number: Title of Job to be filled: Date of Hire: 1. Is the EEO category underutilized? If yes, indicate number for each group: \blacksquare No Hispanic or Latino: Women: Black or African American: Asian: American Indian or Alaskan Native: Native Hawaiian or Other Pacific Islander: People with Disabilities 2. Indicate: Race of person selected: (Choose One) Sex: (Choose One) Veteran: Yes Disability: Yes 3. Number of individuals who applied or were on the list of eligible(s) Total by Category # Invited # Interviewed # Selected Women Black or African American Hispanic or Latino Asian American Indian or Alaskan Native Native Hawaiian or Other Pacific Islander People with Disabilities Veterans 4. If no candidates from any of the underutilized groups appeared on the list, what efforts were made in the last six months to assist in the recruitment of candidates? 5. If the category is underutilized and a member of an affirmative action group applied and was not hired, give a detailed explanation for the hiring decision. 6. Was the position posted? 7. Name and position of person(s) who interviewed candidates. 8. Name and position of person(s) who recommended the selection of the candidate. I have reviewed the eligibility list and: (Choose One) with this hire. Remarks on reverse side. EEO/AA Officer Date I approve of this hire Chief Executive Officer

No appointment will be processed without this form. [DHR Rules and Regulations Section 2520.770(h)]

PROMOTION MONITOR			
Name of Agency: City / County		andidate's Name: _ Position Number: _	
IDHR Region / (Facility) EEO Job Category: Title of Job to be filled:		Bid Number: _ ate of Promotion: _	
1. Is the EEO category underutilized? No ▼	If yes, indicat	e number for each (group:
Women: Black or African Americ	ean:	Hispanic or La	atino:
Asian: American Indian or A Native Hawaiian or Other Pacific Islander:		le with Disabilities*	
2. Indicate the race and sex of person promoted: (Ch	noose One)	•	(Choose One) ▼
3. Number of individuals who applied or were on	the list of prom	otable(s):	
Total by CategoryWomen	# Invited	# Interviewed	# Selected
Black or African American Hispanic or Latino			
Asian American Indian or Alaskan Native			
Native Hawaiian or Other Pacific Islander			
People with Disabilities Veterans			
veleraris			
4. Did it change the employee's EEO Job Category? If yes, from what EEO job Category? (Choose One	No V		
5. If the category is underutilized and a member of an promoted give a detailed explanation.	affirmative action	group applied and	was not
6. Was the position posted? No ▼			
7. Name and position of person(s) who interviewed ca	ndidates.		
8. Name and position of person(s) who recommended	the selection of t	he candidate.	
I have reviewed the eligibility list and: (Choose One)	with this pron	notion. Remarks or	reverse side.
EEO/AA Officer		Date	
I approve of this hire			
Chief Executive Officer	<u> </u>	Date	
No appointment will be processed without this form. [D	HR Rules and R	egulations Section 2	2520.770(h)]

DHR-20 (Rev. Feb. 2016)

^{*}For EEO Monitoring purposes.

STATE OF ILLINOIS OFFICE OF THE ILLINOIS ATTORNEY GENERAL

OFFICE OF THE ILLINOIS ATTORNET GENERAL		
EXIT INTERVIEW QUESTIONNAIRE		
The confidential information required of you goes directly to Senior Management.		
NAME:		
TITLE:		
BUREAU:		
	Please write or print clearly	
What made you decide to leave your job? (Please explain)		
How do you evaluate the training you received on the job in the Office of the Attorney General: (Please explain) Very Good Average Poor		
How do you eva received in the C Very Go Average Poor	ood	

Did your job in the Office challenge you? (If not, please explain)		
Yes		
No		
What do you think of the amount of work expected of you? (Please explain)		
Not Enough		
Average		
Too Much		
Do you think your salary was fair? (Please explain)		
Yes		
No		
Do you see opportunity for advancement? (Please explain)		
Yes		
No		
What did you think of your immediate supervisor? (Please explain)		
Very Good		
Average		
Poor		

Do you feel you were fairly rated on your Evaluation Performance? (Please explain)
Yes
No
How was the morale in your area? (How did most people feel about their jobs, their supervisors, the Office?) (Please explain)
Very Good
Average
Poor
If you were invited in a work task team, how would you evaluate the experience? (Please explain)
Very Good
Average Poor
Have you ever felt you were discriminated against working with the Office of the Attorney General? (Please explain)
Yes
No
110
What is your overall opinion of the Office of the Attorney General?